### Statistical Bulletin 2022

PREPARED BY THE PLANNING, RESEARCH AND MONITORING UNIT

Published by Ministry of Labour and Social Security

1F North Street Kingston

Jamaica W.I.

Telephone: (876) 922-9500-8, 967-2091/1900/2090/2092

Fax: (876) 922-0996

Copyright © 2022 by Ministry of Labour and Social Security All rights reserved Published August 2023

### **TABLE OF CONTENTS**

	PAGE NO.
LIST OF TABLES	i
LIST OF FIGURES	iv
BRIEF HISTORY, AIMS AND RESPONSIBILITIES	v
MANDATE, VISION AND MISSION	vi
CORE VALUES AND STRATEGIC PRIORITIES	vii
PORTFOLIO AREAS	viii
LABOUR DIVISION	
INDUSTRIAL RELATIONS	
CONCILIATION & PRE-CONCILIATION	2
INDUSTRIAL DISPUTES TRIBUNAL (IDT)	5
PAY AND CONDITIONS OF EMPLOYMENT BRANCH (PCEB)	8
MANPOWER SERVICES	
OVERSEAS EMPLOYMENT	13
ELECTRONIC LABOUR EXCHANGE (ELE)	20
EMPLOYMENT AGENCIES UNIT	25
WORK PERMIT	29
CARICOM SINGLE MARKET & ECONOMY (CSME)	39
OCCUPATIONAL SAFETY AND HEALTH (OSH)	40
SOCIAL SECURITY DIVISION	
NATIONAL INSURANCE SCHEME (NIS)	43
PUBLIC ASSISTANCE PROGRAMMES	
Rehabilitation Programme	52
Programme of Advancement Through Health and Education (PATH)	55
Social Pension Programme	58
Social Intervention Programme	59 1
NATIONAL COUNCIL FOR SENIOR CITIZENS (NCSC)	64
PROGRAMMES FOR PERSONS WITH DISABILITIES	
Early Stimulation Programme (ESP)	67

### **LIST OF TABLES**

		PAGE NO
L 1:	Industrial Disputes Reported by Industry 2021 and 2022	2
L <b>2</b> :	Industrial Disputes Disposed by Month 2021 and 2022	3
L 3:	Industrial Disputes Reported by Representatives 2021 and 2022	4
L <b>4</b> :	Representational Rights Polls Conducted 2021 and 2022	4
L <b>5</b> :	Disputes Referred to the Industrial Disputes Tribunal by Cause 2021 and 2022	5
L 6:	Industrial Disputes Tribunal Awards by Representatives and Cause 2021 and 2022	6
L 7:	Industrial Disputes Tribunal Awards by Industry and Cause 2021 and 2022	6
L 8:	Breaches Reported by Legislation and Sex 2021 and 2022	9
L 9:	Number of Establishments Inspected by Legislation 2022"	9
L 10:	Number of Persons Interviewed by Legislation 2022	10
L 11:	Settlements made by Employers to Employees through the Ministry by Legislation and Sex 2022	10
L 12:	Number of Persons paid by Direct Deposit from Employers by Legislation and Sex 2022	11
L 13:	Number of Persons paid through the Ministry by Employers, by Legislation and Sex 2022	11
L 14:	Number of Persons paid from Deposits made to the Ministry by Legislation and Sex 2022	12
L 15:	Workers Placed in Employment through the Government of Jamaica in the United States of America by Programme, Sex and Month 2021 and 2022	14
L 16:	Movement of Workers Placed in Employment through the Government of Jamaica in the U.S.A Farms by Month 2021 and 2022	15
L 17:	Movement of Workers Placed in Employment through the Government of Jamaica in the U.S.A Hospitality Programme by Month 2021 and 2022	16
L 18:	Workers Placed in Employment through the Government of Jamaica in Canada by Category, Sex and Month 2021 and 2022	17
L 19:	Movement of Workers Placed in Employment through the Government of Jamaica on Canadian Farms by Month2021 and 2022	18
L 20:	Workers placed in Employment through the Government of Jamaica in Canada (Low Skilled) by Sex and Month 2022	19
L <b>21</b> :	Notified Vacancies by Region and Month 2021 and 2022	20
L <b>22</b> :	Vacancies and Placements by Occupational Classification and Sex 2021 and 2022	21
L <b>23</b> :	Vacancies and Placements by Industry and Sex 2021 and 2022	22
L <b>24</b> :	Placements by Region, Month and Sex 2021 and 2022	23
L <b>25</b> :	Registration by Region, Month and Sex 2021 and 2022	24
L <b>26</b> :	Employment Agencies Local and Overseas Programme Vacancies	26
	2021 and 2022	
L <b>27</b> :	Employment Agencies Local and Overseas Programme Placements	26

### 2021 and 2022

L 28:	Employment Agencies Vacancies by Occupation and Sex 2021 and 2022	27
L 29:	Employment Agencies Placements by Occupation and Sex 2021 and 2022	28
L 30:	Work Permit Applications Received, Approved and Refused by Occupational Classification 2022	29
L 31:	Number of Work Permit Applications Received, Approved and Refused by Month 2021 and 2022	30
L 32:	Number of Work Permit Applications Received, Approved and Refused by Industry 2022	31
L 33:	Work Permit Approved by Occupational Classification 2022	32
L 34:	Work Permit Applications Approved by Sex and Month 2021 and 2022	33
L 35:	Work Permits Issued by Sex and Duration of Permit 2022	34
L 36:	Work Permit Applications Approved by Country and Sex 2022	35
L 37:	Work Permit Exemptions Approved by Categories, Month and Year 2021 and 2022	38
L 38:	CARICOM Single Market Certificates Issued by Country and Sex 2021 and 2022	39
L 39:	Inspections Conducted by Month and Site 2021 and 2022	41
L 40:	Number of Accidents Reported, Investigated and Death by Month 2021 and 2022	41
SS 1:	National Insurance Scheme Beneficiaries 2021 and 2022	44
SS 2:	New National Insurance Scheme Beneficiaries 2021 and 2022	45
SS 3:	New Recipient of Retirement Pensions and Grants by Parish and Sex 2021 and 2022	45
SS 4:	All Beneficiaries of Retirement Pensions and Grants by Parish and Sex 2021 and 2022	46
SS 5:	<b>Disbursement of Retirement Pensions and Grants to New</b> Beneficiaries By Parish 2022	47
SS 6:	Retirement Pension Disbursement to New Beneficiaries 2021 and 2022	48
SS 7:	<b>Invalidity Pension and Grant Disbursement to New Beneficiaries</b> by Parish 2022	48
SS 8:	Invalidity Pension Disbursement to New Beneficiaries 2021 and 2022	48
SS 9:	New Recipients of Widows'/Widowers' Pensions and Grants by Parish and Sex 2021 and 2022	49
SS 10:	Widows'/Widowers' Pension and Grant Disbursement to New Beneficiaries by Parish 2022	50
SS 11:	New Recipients of Widows'/Widowers' Pension and Grant by	50

	Age Group 2021 and 2022	
SS 12:	New Orphan/Special Child Pension Recipients by Parish 2021 and 2022	51
SS 13:	Rehabilitation Grant Beneficiaries and Disbursements by Parish 2021 and 2022	53
SS 14:	Compassionate Grant Beneficiaries and Disbursements by Parish 2021 and 2022	53
SS 15:	Emergency Grant Beneficiaries and Disbursements by Parish 2021 and 2022	54
SS 16:	PATH Beneficiaries paid by Benefit Group 2021 and 2022	55
SS 17:	PATH Beneficiaries paid by Benefit Group and Parish 2022	56
SS 18:	PATH Cash Grants Expenditure paid by Benefit Group 2021 and 2022	56
SS 19:	Registered PATH Beneficiaries by Parish 2022	57
SS 20:	<b>Social Pension Beneficiaries by Parish, Sex and Disbursement</b> 2021 and 2022	58
SS 21:	<b>Social Intervention Programme Educational Grants-Tertiary</b> 2021 and 2022	60
SS 22:	<b>Social Intervention Programme Educational Grants-Secondary</b> 2021 and 2022	60
SS 23:	Social Intervention Programme Educational Grants-Skill 2021 and 2022	61
SS 24:	<b>Social Intervention Programme Entrepreneurship Grants-Trading</b> 2021 and 2022	61
SS 25:	<b>Social Intervention Programme Entrepreneurship Grants-Manufacturing</b> 2021 and 2022	62
SS 26:	<b>Social Intervention Programme Entrepreneurship Grants-Agriculture</b> 2021 and 2022	62
SS 27:	Special Employment Programme Placements by Sex and Month 2021 and 2022	63
SS 28:	Active NCSC Members by Parish and Sex 2021 and 2022	64
SS 29:	NCSC Shut-Ins by Parish and Sex 2021 and 2022 65	
SS 30:	NCSC Shut-Ins Food Package Distribution by Parish 2022	65
SS 31:	Referrals made through NCSC to Other Government Programmes 2022	66
SS 32:	New Clients Assessed by the Early Stimulation Programme by Sex 2021 and 2022	67
	New Admission to the Early Stimulation Programme by Sex 2021 and 2022	67
SS 34:	Home Visit Sessions of Clients by Sex and Parish 2021 and 2022	68
SS 35:	Children Referred for Specialised Assistance by Sex 2021 and 2022	68

### **LIST OF FIGURES**

		PAGE NO.
Figure 1:	Disputes Settled by the Industrial Disputes Tribunal 2021 and 2022	5
Figure 2:	Labour Laws Breached by Employers 2021 and 2022	8
Figure 3:	Workers Placed in Employment through the Government of Jamaica 2021 and 2022	13
Figure 4:	Low Skilled Workers placed in Employment in Canada 2021 and 2022	19
Figure 5:	Licences Issued to Employment Agencies 2021 and 2022	25
Figure 6:	Licence Status of Registered Employment Agencies 2021 and 2022	25
Figure 7:	Work Permits Approved by Region 2021 and 2022	34
Figure 8:	Inspections Conducted by Site 2021 and 2022	40
Figure 9:	National Insurance Scheme Beneficiaries 2022	44
Figure 10:	Rehabilitation Programme Beneficiaries by Grant Type 2021 and 2022	52
Figure 11:	Total Path Beneficiaries paid 2022	55
Figure 12:	Total Registered Path Beneficiaries 2022	57
Figure 13:	Social Intervention Programme Educational Grants 2021 and 2022	59
Figure 14:	Social Intervention Programme Entrepreneurship Grants 2021 and 2022	59
Figure 15:	Active NCSC Members by Parish 2022	64

### Brief History, Aims and Responsibilities of the Ministry of Labour and Social Security

The portfolio of the Ministry of Labour and Social Security (MLSS) concerns matters affecting individuals in their capacity as workers, employers, labour force participants, or beneficiaries of social protection programmes.

The responsibilities of the Labour Division are administered through the Industrial Relations, Manpower Services and Occupational Safety & Health (OSH) Departments. The work of the Social Security Division is carried out through the National Insurance Scheme, Public Assistance programmes, as well as programmes for PwDs and senior citizens.

The Labour Division of the Ministry commenced operations in 1938 as an Employment Bureau and was the first official response to growing unemployment, which was widespread throughout Jamaica at the time. The relationship between employer and employee then, was akin to master and servant. This gave rise to grave economic disparities as many Jamaicans received low wages and lived and worked in substandard conditions. The prevailing labour relations resulted in the need for an agency to monitor the working conditions within the labour market.

The Social Security Division of the Ministry seeks to provide a social safety net through the efficient administration of the contributory NIS and non-contributory Public Assistance Programmes. In response to a need for social programmes which catered to all sections of the population, a planning team was established to develop a social security scheme. Technical assistance was obtained from the International Labour Organization (ILO) to develop proposals for this Scheme. This gave rise to the NIS, which is a compulsory contributory social security scheme which offers financial protection to the worker and his family, against loss of income arising from injury on the job, incapacity, retirement or death of the contributor. The National Insurance (NI) Act was passed in 1965 and became effective on April 4, 1966. The Scheme was established under the liabilities of the Sugar Workers' Pension Scheme. The Social Security Division evolved from this as programmes were added to address the needs of the vulnerable groups.



To promote industrial harmony, decent work and maintain an efficient and effective labour market; provide effective social protection and facilitate social inclusion and provide leadership to facilitate growth in productivity.



### **VISION**

A service driven Ministry that delivers premium labour and social protection services towards the achievement of sustainable human and social development.




### **MISSION**

To promote a responsive labour market and deliver effective social protection services that empower individuals and their families while promoting a culture of productivity and decent work.

### CORE VALUES (ICREATE)


- I NTEGRITY
- C LIENT-FOCUSED
- R ESULTS-ORIENTED
- **E** FFICIENCY
- **A** CCOUNTABILITY
- **T** RANSPARENCY
- E XCELLENCE



### STRATEGIC PRIORITIES









### **PORTFOLIO AREAS**

The Portfolio of the Ministry of Labour and Social Security (MLSS) concerns matters affecting individuals in their capacity as workers, employers, labour force participants and beneficiaries of social security and social assistance programmes.

The Ministry executes its mandate through the Executive Direction and Administration Programme and two (2) Divisions, Labour and Social Security as indicated in its moniker. The general administration, planning and overall management of the Ministry of Labour and Social Security (MLSS) is carried out by the Executive Direction and Administration Programme, which is headed by the Permanent Secretary.

The areas which are administered by the Executive Direction and Administration are:

- Policy, Planning and Development
  - Planning, Research and Monitoring Unit
- Central Administration which constitutes the following areas:
  - Administrative Support
  - Financial Management and Accounting Services
  - Internal Audit
  - Human Resource Management and Other Support Services
  - egislative Programme
  - Management Information System
  - Public Relations

The main responsibilities of the Labour Division are to administer the services of the Labour and Industrial Relations Programme, which is administered through:

- Industrial Safety, Promotion and Supervision
  - Occupational Safety and Health (OSH)
  - HIV Unit
- Labour Standards and Enforcement
  - Pay and Conditions of Employment Branch (PCEB)
  - Pre-conciliation Unit
  - Conciliation Department
  - Child Labour
- Employment Services
  - Local Employment/Electronic Labour Exchange (ELE)
  - Overseas Employment
  - Employment Agencies Unit (Licences Unit)
- Work Permit Services
  - Caribbean Single Market Economy (CSME) Skills Certificate

The National Productivity Programme, a tripartite organisation is mandated to stimulated a high level of national awareness of the concept of productivity and inculcate a productivity sensitive culture in Jamaicans. This programme is administered through the Jamaica Productivity Centre (JPC).

The Social Security Division seeks to provide social security and welfare services through a social safety net. This is carried through the efficient administration of the contributory National Insurance Scheme and non-contributory Public Assistance Programmes. The work of the Division is administered through the following Programmes:

- Social Welfare Services
  - Public Assistance and Support to other vulnerable groups
    - · Programme of Advancement through Health and Education (PATH)
    - · Rehabilitation Programme/Unit
    - · Social Intervention Services Unit
    - Support to persons with Disabilities (PwDs)
      - · Early Stimulation Programme (ESP)
    - Support to the Elderly
      - National Council for Senior Citizens (NCSC)
- Social Security Services
  - National Insurance Scheme

### **National Insurance Fund (NIF)**

The Fund prudently manages the investment portfolio of the National Insurance Fund to maximize returns on investment within acceptable risk levels and maintain a level of liquidity to facilitate timely payment of National Insurance Scheme benefits.

### **Industrial Disputes Tribunal (IDT)**

The IDT a quasi-judicial body established under the Labour Relations and Industrial Disputes Act to arbitrate on all industrial disputes referred to it by the Ministry of Labour and Social Security. It provides quick and economical third party settlement of disputes generally and not only for the settlement of disputes related to essential services.



### **INDUSTRIAL RELATIONS**

The Industrial Relations Department is the arm of the Government of Jamaica (GOJ) legally authorized to intervene (solicited or unsolicited) in the industrial disputes, particularly those that relate to the national interest.

### Conciliation

This is performed in industrial disputes relating primarily to wage and fridge benefits negotiations, disciplinary matters and union claims for representational rights.

### **Pre-Conciliation**

This is an arm of the Conciliation Section that provides advice and other assistance with the aim of fostering improved relations between management and labour, thereby facilitating a more harmonious industrial relations climate.

### INDUSTRIAL DISPUTES REPORTED BY INDUSTRY 2021 AND 2022

INDUSTRY	ALL C	AUSES	_	TATIONAL HTS	COND	GES & ITIONS OF YMENT		ISSALS/ NATIONS	REDUI	NDANCY	SUSPE	NSION	MISCELL	ANEOUS	NOT S	TATED
	2021	2022	2021	2022	2021	2022	2021	2022	2021	2022	2021	2022	2021	2022	2021	2022
AGRICULTURE, FORESTRY AND FISHING	1	0	0	0	0	0	1	0	0	0	0	0	0	0	0	0
MINING AND QUARRYING	3	0	0	0	0	0	3	0	0	0	0	0	0	0	0	0
MANUFACTURING	16	8	1	2	0	0	10	5	0	0	0	0	2	1	3	0
ELECTRICITY, GAS, STEAM AND AIR CONDITIONING SUPPLY	2	1	0	0	0	0	0	1	1	0	0	0	0	0	1	0
WATER SUPPLY; SEWERAGE, WASTE MANAGEMENT AND REMEDIATION ACTIVITIES	0	0	0	0	0	0	0	0	0	0	0	0	0	0	0	0
CONSTRUCTION	9	3	0	0	0	0	4	2	0	0	1	0	0	0	4	1
WHOLESALE AND RETAIL TRADE; REPAIR OF MOTOR VEHICLES AND MOTORCYCLES	32	16	0	0	1	2	20	13	0	0	0	0	1	0	10	1
TRANSPORT AND STORAGE	14	7	1	1	0	0	2	5	0	0	1	0	0	0	10	1
ACCOMMODATION AND FOOD SERVICE ACTIVITIES	32	25	0	0	0	2	17	19	3	0	0	0	0	0	12	4
INFORMATION AND COMMUNICATION	8	1	0	0	0	0	7	1	1	0	0	0	0	0	0	0
FINANCIAL AND INSURANCE ACTIVITIES	20	11	0	1	0	0	9	6	3	4	1	0	3	0	4	0
REAL ESTATE ACTIVITIES	5	4	0	0	0	0	2	4	1	0	0	0	0	0	2	0
PROFESSIONAL, SCIENTIFIC AND TECHNICAL ACTIVITIES	5	7	0	0	0	1	1	5	0	0	0	0	0	0	4	1
ADMINISTRATIVE AND SUPPORT SERVICE ACTIVITIES	30	38	0	1	1	1	18	32	0	0	1	1	0	0	10	3

INDUSTRY	ALL C	AUSES	REPRESEN RIG	TATIONAL HTS	COND	F		ISSALS/ NATIONS	REDUI	NDANCY	SUSPE	NSION	MISCELL	ANEOUS	NOT S	TATED
	2021	2022	2021	2022	2021	2022	2021	2022	2021	2022	2021	2022	2021	2022	2021	2022
PUBLIC ADMINISTRATION AND DEFENSE; COMPULSORY SOCIAL SECURITY	28	14	2	0	4	5	11	7	0	0	1	1	5	1	5	0
EDUCATION	14	8	1	0	0	0	8	7	0	0	0	0	4	0	1	1
HUMAN HEALTH AND SOCIAL WORK ACTIVITIES	6	7	0	0	0	0	3	5	0	0	0	0	0	0	3	2
ARTS, ENTERTAINMENT AND RECREATION	1	2	0	1	0	0	1	1	0	0	0	0	0	0	0	0
OTHER SERVICE ACTIVITIES	7	5	1	0	0	0	2	5	0	0	0	0	1	0	3	0
ACTIVITIES OF HOUSEHOLDS AS EMPLOYERS; UNDIFFERENTIATED GOODS- AND SERVICES- PRODUCING ACTIVITIES OF HOUSEHOLDS FOR OWN USE	0	0	0	0	0	0	0	0	0	0	0	0	0	0	0	0
ACTIVITIES OF EXTRATERRITORIAL ORGANIZATIONS AND BODIES	1	0	0	0	0	0	0	0	0	0	0	0	0	0	1	0
NOT STATED	0	40	0	3	0	8	0	26	0	1	0	0	0	1	0	1
ALL INDUSTRIES	234	197	6	9	6	19	119	144	9	5	5	2	16	3	73	15

### INDUSTRIAL DISPUTES DISPOSED BY MONTH 2021 AND 2022

MONTH	ALL CAUSES		ALL CAUSES REPRESENTATIONAL RIGHTS		WAGES & CONDITIONS OF EMPLOYMENT		DISMISSALS/ TERMINATIONS		REDUNDANCY		SUSPENSION		MISCELLANEOUS		NOT STATED	
	2021	2022	2021	2022	2021	2022	2021	2022	2021	2022	2021	2022	2021	2022	2021	2022
JANUARY	3	24	0	2	0	1	3	20	0	0	0	1	0	0	0	0
FEBRUARY	2	10	0	1	0	1	1	8	1	0	0	0	0	0	0	0
MARCH	3	15	0	0	0	1	2	14	0	0	0	0	0	0	1	0
APRIL	4	12	0	0	0	0	3	12	0	0	0	0	1	0	0	0
MAY	4	15	0	0	1	1	1	13	0	0	0	1	1	0	1	0
JUNE	9	12	1	2	1	3	4	5	1	0	0	1	2	1	0	0
JULY	6	24	0	0	0	2	5	21	1	0	0	0	0	0	0	1
AUGUST	2	21	0	1	0	4	2	16	0	0	0	0	0	0	0	0
SEPTEMBER	8	26	0	1	0	3	5	22	1	0	1	0	1	0	0	0
OCTOBER	10	12	2	0	1	2	4	10	1	0	0	0	1	0	1	0
NOVEMBER	11	17	0	0	0	2	4	12	0	3	1	0	2	0	4	0
DECEMBER	14	11	0	0	0	2	12	9	1	0	0	0	1	0	0	0
TOTAL	76	199	3	7	3	22	46	162	6	3	2	3	9	1	7	1

### INDUSTRIAL DISPUTES REPORTED BY REPRESENTATIVES 2021 AND 2022

П	Ģ
ь	r

	INDUSTRI	AL DISPUTES
REPRESENTATIVES	2021	2022
BUSTAMANTE INDUSTRIAL TRADE UNION (BITU)	3	3
UNION OF CLERICAL ADMINISTRATIVE AND	4	6
SUPERVISORY EMPLOYEES (UCASE) BUSTAMANTE INDUSTRIAL TRADE UNION		
(BITU)/NATIONAL WORKERS UNION (NWU)/	2	1
UNIVERSITY & ALLIED WORKERS UNION (UAWU)	_	_
INDIVIDUAL/PRIVATE ATTORNEY	169	167
PUBLIC SERVICE UNION (PSU)	0	1
NATIONAL WORKERS UNION (NWU)	5	10
JAMAICA CIVIL SERVICE ASSOCIATION (JCSA)	0	1
UNIVERSITY & ALLIED WORKERS UNION (UAWU)	0	2
BUSTAMANTE INDUSTRIAL TRADE UNION (BITU)/NATIONAL WORKERS UNION (NWU)/JAMAICA ASSOCIATION OF LOCAL GOVERNMENT OFFICERS (JALGO)	0	1
NCB STAFF ASSOCIATION	1	0
JAMAICA TEACHERS' ASSOCIATION (JTA)	1	1
UNION OF TECHNICAL ADMINISTRATIVE & SUPERVISORY PERSONNEL (UTASP)	3	3
NOT STATED	46	1
TOTAL	234	197

### REPRESENTATIONAL RIGHTS POLLS CONDUCTED 2021 AND 2022

UNIONS INVOLVED	NO. OF POLLS HELD	NO. OF WORKERS ELIGIBLE
	2022	
віти	1	24
NWU	1	21
UCASE	2	16
UTASP	2	202
UAWU	1	7
TOTAL	7	270
	2021	
JALPA	1	34
PORT SUPERVISORS	1	19
NWU	2	42
NCN STAFF ASSOCIATION	1	206
TOTAL	5	301

### **INDUSTRIAL DISPUTES TRIBUNAL**

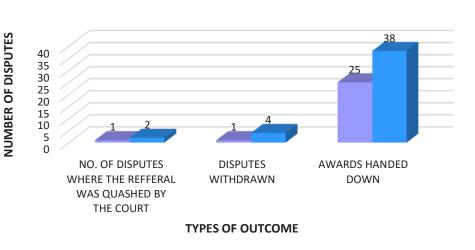
The Industrial Disputes Tribunal (IDT) is charged with the responsibility to determine and settle all industrial disputes referred by the Ministry. If the parties fail to arrive at a settlement at the local level, the matter is then reported to the Ministry for settlement by the Conciliation Unit. Where the settlement is not reached at this level, the disputes is referred to the IDT for a decision, except in the case of essential services.

### DISPUTES REFERRED TO THE INDUSTRIAL DISPUTES TRIBUNAL BY CAUSES 2021 AND 2022

L5			
	CAUSES	2021	2022
_	ES AND CONDITIONS OF OYMENT	2	3
DISM	ISSALS/TERMINATIONS	22	40
SEPA	RATION	0	1
TERM	IINATION/REDUNDANCY	0	3
тота	L	24	47

### Figure 1

### DISPUTES SETTLED BY THE INDUSTRIAL DISPUTES TRIBUNAL 2021 AND 2022



2021 2022

### INDUSTRIAL DISPUTES TRIBUNAL AWARDS BY REPRESENTATIVES AND CAUSES 2021 AND 2022

L6

REPRESENTATIVES	ALL C	AUSES	WAGES & CONDS. OF EMPLOYMENT			SSALS/ NATION	SUSPE	NSION			NOT STATED	
	2021	2022	2021	2022	2021	2022	2021	2022	2021	2022	2021	2022
NWU	1	0	1	0	0	0	0	0	0	0	0	0
UAWU	1	0	1	0	0	0	0	0	0	0	0	0
JAMAICA FEDERATION OF CORRECTIONS & THE SENIOR UNIFORM OFFICERS ASSOCIATION (JATCA)	0	1	0	1	0	0	0	0	0	0	0	0
UCASE	2	2	1	1	1	1	0	0	0	0	0	0
JAMAICA CIVIL AVIATION AUTHORITY	0	1	0	1	0	0	0	0	0	0	0	0
INDIVIDUAL/ATTORNEY	21	34	0	0	21	32	0	1	0	0	0	1
TOTAL	25	38	3	3	22	33	0	1	0	0	0	1

### INDUSTRIAL DISPUTES TRIBUNAL AWARDS BY INDUSTRY AND CAUSES 2021 AND 2022

7

INDUSTRY	ALL C	AUSES	WAGES &		DISMIS TERMIN	-	SUSPEI	NSIONS	REDUN	IDANCY	MISCEI	LANEOUS
	2021	2022	2021	2022	2021	2022	2021	2022	2021	2022	2021	2022
AGRICULTURE, FORESTRY AND FISHING	0	1	0	0	0	1	0	0	0	0	0	0
MINING AND QUARRYING	2	2	1	1	1	1	0	0	0	0	0	0
MANUFACTURING	3	1	0	0	3	1	0	0	0	0	0	0
ELECTRICITY, GAS, STEAM & AIR CONDITIONING SUPPLY	0	0	0	0	0	0	0	0	0	0	0	0
WATER SUPPLY; SEWERAGE, WASTE MANAGEMENT AND REMEDIATION ACTIVITIES	0	0	0	0	0	0	0	0	0	0	0	0
CONSTRUCTION	0	0	0	0	0	0	0	0	0	0	0	0
WHOLESALE AND RETAIL TRADE; REPAIR	3	8	0	0	3	8	0	0	0	0	0	0

INDUSTRY	ALL CA	AUSES	WAGES &		DISMIS TERMIN	-	SUSPEI	NSIONS	REDUN	IDANCY	MISCE	LANEOUS
	2021	2022	2021	2022	2021	2022	2021	2022	2021	2022	2021	2022
OF MOTOR VEHICLES AND MOTORCYCLES												
TRANSPORT AND STORAGE	4	2	1	0	3	2	0	0	0	0	0	0
ACCOMMODATION AND FOOD SERVICE ACTIVITIES	4	3	0	0	4	1	0	1	0	0	0	1
INFORMATION AND COMMUNICATION	0	0	0	0	0	0	0	0	0	0	0	0
FINANCIAL AND INSURANCE ACTIVITIES	2	5	0	0	2	5	0	0	0	0	0	0
REAL ESTATE ACTIVITIES	0	0	0	0	0	0	0	0	0	0	0	0
PROFESSIONAL, SCIENTIFIC AND TECHNICAL ACTIVITIES	0	5	0	0	0	5	0	0	0	0	0	0
ADMINISTRATIVE AND SUPPORT SERVICE ACTIVITIES	1	2	0	0	1	2	0	0	0	0	0	0
PUBLIC ADMINISTRATION AND DEFENSE; COMPULSORY SOCIAL SECURITY	1	4	0	2	1	2	0	0	0	0	0	0
EDUCATION	1	0	0	0	1	0	0	0	0	0	0	0
HUMAN HEALTH AND SOCIAL WORK ACTIVITIES	0	1	0	0	0	1	0	0	0	0	0	0
ARTS, ENTERTAINMENT & RECREATION	1	2	0	0	1	2	0	0	0	0	0	0
OTHER SERVICE ACTIVITIES	2	0	1	0	1	0	0	0	0	0	0	0
ACTIVITIES OF HOUSEHOLDS AS EMPLOYERS;UNDIFFERE NTIATED GOODS- AND SERVICES-PRODUCING ACTIVITIES OF HOUSEHOLDS FOR OWN USE	0	0	0	0	0	0	0	0	0	0	0	0
ACTIVITIES OF EXTRATERRIOTORIAL ORGANIZATIONS AND BODIES	1	1	0	0	1	1	0	0	0	0	0	0
NO INDUSTRIES STATED	0	1	0	0	0	1	0	0	0	0	0	0
ALL INDUSTRIES	25	38	3	3	22	33	0	1	0	0	0	1

### PAY AND CONDITIONS OF EMPLOYMENT BRANCH

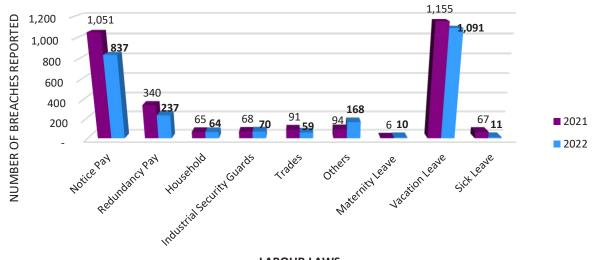
The Pay and Conditions of Employment Branch (PCEB) is an arm of the Industrial Relations (IR) Department. Its core function is to ensure compliance with the minimum standards set out in the Labour Laws of Jamaica for non-unionised workers.

### The PCEB relies on the following labour laws in the execution of their core functions:

- 1 Employment (Termination and Redundancy Payments) Act which includes Redundancy Pay and Notice Pay.
- 2. Minimum Wage Act which covers Household, Industrial Security Guard, Trade and other workers.
- 3. Holidays with Pay Act which includes vacation leave and sick leave.
- 4. Maternity Leave Act.

Figure 2

### LABOUR LAWS BREACHED BY EMPLOYERS 2021 AND 2022



**LABOUR LAWS** 

L8

### BREACHES REPORTED BY LEGISLATION AND SEX 2021 AND 2022

		2021			2022	
LEGISLATION	MALE	FEMALE	TOTAL	MALE	FEMALE	TOTAL
EMPLOYMENT (TERMINATION & REDUNDANCY PAYMENTS) ACT	568	823	1391	421	653	1074
MINIMUM WAGE ACT (TRADES)	29	62	91	18	41	59
NATIONAL MINIMUM WAGE ORDER (OTHER WORKERS)	90	72	162	98	140	238
NATIONAL MINIMUM WAGE ACT (HOUSEHOLD WORKERS)	6	59	65	6	58	64
MATERNITY LEAVE ACT	0	6	6	0	10	10
HOLIDAYS WITH PAY ACT	525	697	1222	460	642	1102
TOTAL	1,218	1,719	2,937	1,003	1,544	2,547

### NUMBER OF PERSONS INTERVIEWED BY LEGISLATION 2021 AND 2022

LEGISLATION	2021	2022
MINIMUM WAGE ACT	908	1,227
WOMEN (EMPLOYMENT OF) ACT	0	0
MATERNITY LEAVE ACT	81	111
SHOPS & OFFICES ACT	0	
HOLIDAYS WITH PAY ACT	956	2,083
EMPLOYMENT (TERMINATION & REDUNDANCY PAYMENTS) ACT	821	1,544
TOTAL	2,766	4,965

### NUMBER OF ESTABLISHMENTS INSPECTED BY

L10		LEGISLATION		
	LEGISI	ATION 2022		BER OF SHMENTS
	OYMENT //INATION &	NOTICE PAY	355	
	NDANCY IENT) ACT	REDUNDANCY PAY	326	681
		HOUSEHOLD	0	
	MUM WAGE TRADES)	INDUSTRIAL SECURITY GUARD	2	625
	-	TRADE	612	
		OTHER	11	
MATE ACT	RNITY LEAVE		110	110
HOLI	DAYS WITH	VACATION LEAVE	616	1,081
PAY		SICK LEAVE	465	1,001
	то	TAL	2,497	2,497

### SETTLEMENTS MADE BY EMPLOYERS TO EMPLOYEES THROUGH THE MINISTRY BY LEGISLATION AND SEX

L11 2022

LEGISLATI	ON	MALE (\$)	FEMALE (\$)	TOTAL (\$)	MALE (\$)	FEMALE (\$)	TOTAL (\$)
EMPLOYMENT	NOTICE PAY	4,632,271.27	5,762,994.36	10,395,265.63			
(TERMINATION & REDUNDANCY PAYMENT) ACT	REDUNDANCY PAY	14,186,923.10	12,598,292.36	26,785,215.46	18,819,194.37	18,361,286.72	37,180,481.09
	HOUSEHOLD	648,000.00	753,825.00	1,401,825			
MINIMUM WAGE ACT (TRADES)	INDUSTRIAL SECURITY GUARD	565,000.00	72,828.99	637,828.99	1,854,799.99	2,616,714.40	4,471,514.39
	TRADE	317,788.75	237,279.75	555,068.5			
	OTHER	324,011.24	1,552,780.66	1,876,791.9			
MATERNITY LEAVE ACT	•	0.00	213,000.00	213,000.00	0.00	213,000.00	213,000.00
HOLIDAYS WITH PAY	VACATION LEAVE	13,014,221.87	13,038,804.05	26,053,025.92	13,014,221.87	13,131,604.05	26,145,825.92
	SICK LEAVE	0.00	92,800.00	92,800.00			
TOTAL		33,688,216.23	34,322,605.17	68,010,821.4	33,688,216.23	34,322,605.17	68,010,821.40

L12

### NUMBER OF PERSONS PAID BY DIRECT DEPOSIT FROM EMPLOYERS BY LEGISLATION AND SEX 2022

LEGISLA	ATION	MALE	FEMALE	TOTAL	MALE	FEMALE	TOTAL
EMPLOYMENT	NOTICE PAY	82	159	241			
(TERMINATION & REDUNDANCY PAYMENT) ACT	REDUNDANCY PAY	79	137	216	161	296	457
	HOUSEHOLD		20	20			
MINIMUM WAGE ACT (TRADES)	INDUSTRIAL SECURITY GUARD	4	2	6	22	61	83
ACT (TRADES)	TRADE	12	4	16			
	OTHER	6	35	41			
MATERNITY LEAVE AC	Т	1	5	6	1	5	6
HOLIDAYS WITH	WITH VACATION LEAVE		195	307	113	200	313
PAY	SICK LEAVE	1	5	6	113	200	515
TOTAL	OTAL		562	859	297	562	859

### L13

### NUMBER OF PERSONS PAID THROUGH THE MINISTRY BY EMPLOYERS, BY LEGISLATION AND SEX 2022

LEGISLA	TION	MALE	FEMALE	TOTAL	MALE	FEMALE	TOTAL
EMPLOYMENT	NOTICE PAY	56	105	161			
(TERMINATION & REDUNDANCY PAYMENT) ACT	REDUNDANCY PAY	41	93	134	97	198	295
	HOUSEHOLD	1	13	14			
MINIMUM WAGE ACT (TRADES)	INDUSTRIAL SECURITY GUARD	2	2	4	13	58	71
	TRADE	6	10	16			
	OTHER	4	33	37			
MATERNITY LEAVE	ACT	0	2	2	0	2	2
HOLIDAYS WITH	VACATION LEAVE	109	171	280	109	173	282
PAY	SICK LEAVE	0	2	2			
TOTAL		219	431	650	219	431	650

### L14

### NUMBER OF PERSONS PAID FROM DEPOSITS MADE TO THE MINISTRY BY LEGISLATION AND SEX 2022

LEGIS	LATION	MALE	FEMALE	TOTAL	MALE	FEMALE	TOTAL
EMPLOYMENT	NOTICE PAY	27	57	84			
(TERMINATION & REDUNDANCY PAYMENT) ACT	REDUNDANCY PAY	13	33	46	40	90	130
	HOUSEHOLD		7	8			
MINIMUM WAGE ACT (TRADES)	INDUSTRIAL SECURITY GUARD	0	0	0	9	34	43
ACI (IRADES)	TRADE	7	4	11			
	OTHER	1	23	24			
MATERNITY LEAVE ACT		0	1	1	0	1	1
HOLIDAY WITH	VACATION LEAVE	55	81	136	56	82	138
PAY	AY SICK LEAVE	1	1	2	30	62	138
TOTAL			207	312	105	207	312

### **MANPOWER SERVICES**

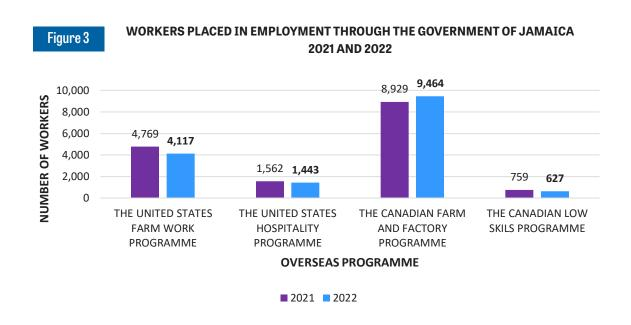
The strategic objective of the Manpower Services section is to alleviate unemployment through facilitating access to local and overseas employment opportunities. This is within the operations of four units; Overseas Employment, Local Employment/Electronic Labour Exchange and Employment Agencies.

### **The Overseas Employment Section**

This section facilitates the selection, recruitment, dispatch and repatriation of workers who participate in migrant work programmes in the United States and Canada.

There are three (3) major Programmes:

- 1) The United States Farm Work Programme
- 2) The United States Hospitality Programme
- 3) The Canadian Farm and Factory Programme



**L15** 

# WORKERS PLACED IN EMPLOYMENT THROUGH THE GOVERNMENT OF JAMAICA IN THE UNITED STATES OF AMERICA BY PROGRAMME, SEX AND MONTH 2021 AND 2022

TOTAL	DECEMBER	NOVEMBER	OCTOBER	SEPTEMBER	AUGUST	JULY	JUNE	MAY	APRIL	MARCH	FEBRUARY	JANUARY			MONTH	
4,705	0	0	21	1,122	881	348	594	439	444	632	124	100	M			
64	0	0	0	0	0	1	3	54	0	4	1	1	П	2021		
4,769	0	0	21	1,122	881	349	597	493	444	636	125	101	7		U.S. F	
4,042	4	0	15	778	884	442	585	384	329	394	147	80	Μ		U.S. FARMS	
75	0	0	0	0	ω	4	61	1	5	0	0	1	F	2022		
4,117	4	0	15	778	887	446	646	385	334	394	147	81	Т			
695	12	44	150	7	29	141	37	47	175	53	0	0	3			
867	12	54	134	20	39	231	91	57	170	59	0	0	F	2021	u.	NC
1,562	24	98	284	27	68	372	128	104	345	112	0	0	7		U.S HOTEL WORKERS	NUMBER OF WORKERS
631	3	8	138	11	28	98	70	47	123	63	37	5	3		WORK	F WOR
812	7	18	63	10	34	153	82	109	186	81	63	6	F	2022	ERS	<b>KERS</b>
1,443	10	26	201	21	62	251	152	156	309	144	100	11	7			
5,400	12	44	171	1,129	910	489	631	486	619	685	124	100	3			
931	12	54	134	20	39	232	94	111	170	63	1	1	F	2021		
6,331	24	98	305	1,149	949	721	725	597	789	748	125	101	Т		то:	
4,673	7	8	153	789	912	540	655	431	452	457	184	85	3		TOTAL	
887	7	18	63	10	37	157	143	110	191	81	63	7	F	2022		
5,560	14	26	216	799	949	697	798	541	643	538	247	92	Т			

L16

# MOVEMENT OF WORKERS PLACED IN EMPLOYMENT THROUGH THE GOVERNMENT OF JAMAICA IN THE U.S.A FARMS BY MONTH 2021 AND 2022

TOTAL	DEC	NO)	OCT	SEP	AUC	אווע	JUNE	MAY	APRIL	MARCH	FEB	JAN		MOI	
AL.	DECEMBER	NOVEMBER	OCTOBER	SEPTEMBER	AUGUST	~	m	_ ~	F	RCH	FEBRUARY	JANUARY		MONTH	
4,				1,		ω	ъ	4	4	6	- 1	ь	20		
4,769	0	0	21	1,122	881	349	597	493	444	636	125	101	2021	RECRUITED	
4,117	4	0	15	778	887	446	646	385	334	394	147	81	2022	TED	
19	0	16	0	0	0	1	1	1	0	0	0	0	2021	ADJUSTMENTS	
32	0	0	0	8	2	1	6	2	8	5	0	0	2022	MENTS	
4,242	420	2,408	1,279	7	6	34	6	0	16	18	46	2	2021	RETUR JAM	
3,707	748	1,959	780	9	52	4	20	8	11	0	26	90	2022	RETURNED TO JAMAICA	
4	1	23	14	1	5	0	0	0	0	0	0	0	2021	AW	
60	5	24	21	5	ω	1	1	0	0	0	0	0	2022	AWOL*	_
ω	0	2	0	0	0	1	0	0	0	0	0	0	2021	CHA ST#	U.S. FARM WORKERS
3	0	1	0	2	0	0	0	0	0	0	0	0	2022	CHANGED STATUS	WORKE
0	0	0	0	0	0	0	0	0	0	0	0	0	2021	TRANS PRIN	3S
0	0	0	0	0	0	0	0	0	0	0	0	0	2022	FRANSFER TO PRIVATE PROGRAM	
0	0	0	0	0	0	0	0	0	0	0	0	0	2021	TRANS H- PROC	
0	0	0	0	0	0	0	0	0	0	0	0	0	2022	TRANSFER TO H-2B PROGRAM	
1	0	1	0	0	0	0	0	0	0	0	0	0	2021	DECE	
з	0	0	0	2	0	0	0	0	0	0	0	1	2022	DECEASED	
428	412	0	0	0	0	0	2	0	0	0	0	14	2021	PROC LAN PEN	
22	0	0	0	0	0	0	0	5	0	6	3	8	2022	PROOF OF LANDING PENDING	
	168	1,001	3,419	4,691	3,577	2,707	2,392	1,804	1,310	882	264	185	2021	AT THE	IVIOI
	512	1,261	3,245	4,031	3,263	2,429	1,987	1,356	982	651	258	140	2022	AT THE END OF	2 0 0

# MOVEMENT OF WORKERS PLACED IN EMPLOYMENT THROUGH THE GOVERNMENT OF JAMAICA IN THE U.S.A HOSPITALITYPROGRAMME BY MONTH 2021 AND 2022

TOTAL	DECEMBER	NOVEMBER	OCTOBER	SEPTEMBER	AUGUST	JULY	JUNE	MAY	APRIL	MARCH	FEBRUARY	JANUARY			MONTH
-	/IBER	MBER	3ER	MBER	ST					I	ARY	RY			Y Y
1,562	24	98	284	27	68	372	128	104	345	112	0	0	2021	RECRI	
1,443	10	26	201	21	62	251	152	156	309	144	100	11	2022	RECRUITED	
27	0	0	0	0	0	27	0	0	0	0	0	0	2021	SOICO	
51	0	43	∞	0	0	0	0	0	0	0	0	0	2022	ADJUSTMENTS	
679	207	388	55	2	1	1	3	0	22	0	0	0	2021	RETU TO JA	
830	241	262	126	10	1	1	185	1	0	з	0	0	2022	RETURNED TO JAMAICA	
6	0	ω	0	1	0	0	0	2	0	0	0	0	2021	AW	
1	1	0	0	0	0	0	0	0	0	0	0	0	2022	AWOL*	ЗОН
0	0	0	0	0	0	0	0	0	0	0	0	0	2021	CHANGED STATUS	HOSPITALITY WORKERS
0	0	0	0	0	0	0	0	0	0	0	0	0	2022	IGED TUS	WORKE
49	0	10	0	0	0	39	0	0	0	0	0	0	2021	TRANSFER TO PRIVATE PROGRAM	RS
26	0	0	0	0	0	0	0	26	0	0	0	0	2022	FER TO ATE RAM	
11	0	11	0	0	0	0	0	0	0	0	0	0	2021	TRANSFER TO H-2A PROGRAM	
0	0	0	0	0	0	0	0	0	0	0	0	0	2022	ANSFER TO H-2A ROGRAM	
1	0	0	0	0	0	0	1	0	0	0	0	0	2021	DECEASED	
1	0	0	0	1	0	0	0	0	0	0	0	0	2022	ASED	
643	99	490	0	27	0	27	0	0	0	0	0	0	2021	PROOF OF LANDING PENDING	
110	0	0	0	0	0	0	8	102	0	0	0	0	2022	JING JING	
	303	585	1,389	1,160	1,163	1,096	764	640	538	215	103	103	2021		TOTAL IN U.S.A AT THE END OF THE MONTH
	813	1,044	1,246	1,171	1,161	1,100	850	891	864	555	414	314	2022		TOTAL IN .S.A AT THE ND OF THE MONTH

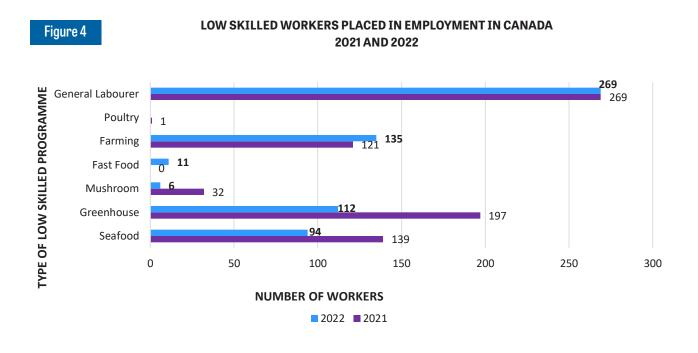
WORKERS PLACED IN EMPLOYMENT THROUGH THE GOVERNMENT OF JAMAICA IN CANADA BY CATEGORY, SEX AND MONTH
2021 AND 2022

TOTAL	DECEMBER	NOVE	OCTOBER	SEPTE	AUGUST	JULY	JUNE	MAY	APRIL	MARCH	FEBRUARY	JANUARY			3	
	VIBER	NOVEMBER	BER	SEPTEMBER	IST					H	JARY	ARY				
8,370	0	1	8	248	418	826	1,307	1,147	1,911	1,822	258	424	3			
559	0	0	0	0	0	21	291	122	67	58	0	0	F	2021	CANAL	
8,929	0	1	8	248	418	847	1,598	1,269	1,978	1,880	258	424	-		DIAN FAI	
8,951	0	0	0	711	590	1,296	1,197	842	2,204	1,377	384	350	×		CANADIAN FARM/FACTORIES	
513	0	0	0	7	8	91	258	29	68	47	5	0	F	2022	FORIES	
9,464	0	0	0	718	598	1,387	1,455	871	2,272	1,424	389	350	Т			
678	7	8	15	25	122	77	139	84	85	46	56	14	<b>S</b>			
81	0	0	0	0	0	0	0	0	80	1	0	0	Ti	2021	MOT	NUN
759	7	∞	15	25	122	77	139	84	165	47	56	14	4		SKILLS	1BER C
554	6	12	16	30	111	76	102	77	76	30	17	1	3		LOW SKILLS WORKERS	NUMBER OF WORKERS
73	0	0	0	0	0	7	0	21	45	0	0	0	F	2022	(ERS	RKERS
627	6	12	16	30	111	83	102	98	121	30	17	1	Т			0,
9,048	7	9	23	273	540	903	1,446	1,231	1,996	1,868	314	438	3			
640	0	0	0	0	0	21	291	122	147	59	0	0	F	2021		
9,688	7	9	23	273	540	924	1,737	1,353	2,143	1,927	314	438	Т		10	
9,505	6	12	16	741	701	1,372	1,299	919	2,280	1,407	401	351	3		TOTAL	
586	0	0	0	7	∞	98	258	50	113	47	5	0	П	2022		
10,091	6	12	16	748	709	1,470	1,557	969	2,393	1,454	406	351	Т			

**L19** 

## MOVEMENT OF WORKERS PLACED IN EMPLOYMENT THROUGH THE GOVERNMENT OF JAMAICA ON CANADIAN FARMS BY MONTH 2021 AND 2022

TOTAL	DECEMBER	NOVEMBER	OCTOBER	SEPTEMBER	AUGUST	JULY	JUNE	MAY	APRIL	MARCH	FEBRUARY	JANUARY		MONTH	
8,929	<b>R</b> 0	<b>R</b> 1	∞	R 248	418	847	1,598	1,269	1,978	1,880	258	424	2021		
9 9,464	0	0	0	718	598	1,387	8 1,455	9 871	8 2,272	0 1,424	389	350	1 2022	RECRUITED	
4 8,220	1,451	2,581	2,888	783	381	7 73	5 61	0	2 1	4 1	0	0	2 2021	REP	
8,653	1,321	1 3,591	3 2,395	1,023	129	100	67	17	ω	2	2	3	. 2022	REPARTRIATE	
8,173	1,450	2,580	2,885	3 778	371	57	52	0	0	0	0	0	2021	CO	
8,541	1,319	3,581	5 2,387	1,003	116	73	50	9	1	2	0	0	. 2022	END OF CONTRACT	
1 554	9 47	1 88	7 132	3 78	128	54	12	14	0	0	0	1	2021	AI	CANAD
727	34	154	239	112	67	67	35	15	2	1	1	0	2022	AWOL*	IAN FARI
64	14	27	12	ъ	5	0	1	0	0	0	0	0	2021	CHANGED STATUS	M WORK
78	11	29	31	ъ	2	0	0	0	0	0	0	0	2022	NGED TUS	ERS AND
21	0	0	1	2	3	11	4	0	0	0	0	0	2021	BREACH OF	CANADIAN FARM WORKERS AND SKILL WORKERS
47	0	4	2	13	6	15	4	2	0	0	0	1	2022	H OF RACT	ORKERS
7	1	1	1	0	3	0	1	0	0	0	0	0	2021	MEDICAL	
28	2	5	5	7	3	4	0	0	0	0	1	1	2022	. ISSUES	
15	0	0	0	ω	ω	5	4	0	0	0	0	0	2021	DOMESTIC ISSUE	
32	0	0	0	0	3	8	12	6	2	0	Ь	0	2022	STIC JE	
4	0	0	ъ	0	1	0	0	0	12	ъ	0	0	2021	DECEASED	
ъ	0	ъ	בו	0	1	0	1	0	0	0	0	1	2022		
	91	1,603	4,298	7,322	7,940	8,036	7,316	5,792	4,537	2,561	681	423	2021	OF MONTH	TOTALIN
	6	1,372	5,146	7,811	8,233	7,833	6,613	5,260	4,421	2,154	733	347	2022	NTH	2



### WORKERS PLACED IN EMPLOYMENT THROUGH THE GOVERNMENT OF JAMAICA IN CANADA (LOW SKILLED) BY SEX AND MONTH 2022

LZU																					
MONTH	SE	AFOC	DD	GRE	ENH	OUSE	MU	SHRO	ОМ	FAS	ST FC	OOD	FA	RMI	NG		NER BOUI			тота	L
	М	F	Т	М	F	T	M	F	Т	М	F	Т	М	F	T	М	F	T	M	F	T
JANUARY	0	0	0	0	0	0	0	0	0	0	0	0	1	0	1	0	0	0	1	0	1
FEBRUARY	0	0	0	0	0	0	1	0	1	0	0	0	16	0	16	0	0	0	17	0	17
MARCH	0	0	0	0	0	0	3	0	3	0		0	27	0	27	0	0	0	30	0	30
APRIL	22	45	67	15	0	15	1	0	1	0	0	0	38	0	38	0	0	0	76	45	121
MAY	6	21	27	33	0	33	0	0	0	0	0	0	16	0	16	22	0	22	77	21	98
JUNE	0	0	0	4	0	4	0	0	0	0	0	0	4	0	4	94	0	94	102	0	102
JULY	0	0	0	11	0	11	1	0	1	3	7	10	10	0	10	51	0	51	76	7	83
AUGUST	0	0	0	11	0	11	0	0	0	0	0	0	3	0	3	97	0	97	111	0	111
SEPTEMBER	0	0	0	17	0	17	0	0	0	1	0	1	7	0	7	5	0	5	30	0	30
OCTOBER	0	0	0	7	0	7	0	0	0	0	0	0	9	0	9	0	0	0	16	0	16
NOVEMBER	0	0	0	12	0	12	0	0	0	0	0	0	0	0	0	0	0	0	12	0	12
DECEMBER	0	0	0	2	0	2	0	0	0	0	0	0	4	0	4	0	0	0	6	0	6
TOTAL	28	66	94	112	0	112	6	0	6	4	7	11	135	0	135	269	0	269	554	73	627

### **ELECTRONIC LABOUR EXCHANGE DEPARTMENT**

The Electronic Labour Exchange (ELE) facilitates the efficient matching of jobseekers with prospective employers and forms the core of the web based Labour Market Information System (LMIS). The LMIS also features online services to attract employers. These include the ability to post vacancies and access a database of skilled workers to seek and select qualified candidates. The service also includes:

- 1) Career Counselling
- 2) Resume Writing
- 3) Interview and Job Searching Techniques
- 4) Labour Market Information (LMI)

### L21

### NOTIFIED VACANCIES BY REGION AND MONTH 2021 AND 2022

			ľ	NOTIFIED V	<b>VACANCIE</b>	S			TO:	FAI
MONTH	KING	STON	ST.	ANN	MANC	HESTER	ST. J	AMES	10	ΓAL
	2021	2022	2021	2022	2021	2022	2021	2022	2021	2022
JANUARY	15	0	13	0	41	0	27	0	96	0
FEBRUARY	7	66	12	0	8	0	36	1	63	67
MARCH	17	251	2	301	11	0	50	0	80	552
APRIL	40	106	3	0	11	242	12	624	66	972
MAY	193	52	39	363	5	0	19	506	256	921
JUNE	102	0	30	0	4	0	50	0	186	0
JULY	19	83	380	36	14	28	0	11	413	158
AUGUST	81	154	18	11	2	11	0	4	101	180
SEPTEMBER	33	117	235	0	1	1	5	305	274	423
OCTOBER	31	322	0	0	4	0	6	0	41	322
NOVEMBER	204	307	10	8	32	0	146	0	392	315
DECEMBER	24	0	0	9	1	9	0	0	25	18
TOTAL	766	1,458	742	728	134	291	351	1,451	1,993	3,928

### VACANCIES AND PLACEMENTS BY OCCUPATIONAL CLASSIFICATION AND SEX 2021 AND 2022

		202	1			2022	2	
OCCUPATIONAL CLASSIFICATION	VACANCIES	P	LACEMENT	S	VACANCIES	Р	LACEMENT	s
	VACANCIES	MALE	FEMALE	TOTAL	VACANCIES	MALE	FEMALE	TOTAL
MANAGERS	22	3	0	3	62	2	4	5
PROFESSIONALS	35	8	16	24	69	2	7	9
TECHNICIANS & ASSOCIATE PROFESSIONALS	290	5	21	26	63	0	11	11
CLERICAL SUPPORT WORKERS	271	37	193	230	313	35	112	147
SERVICE WORKERS & SHOP & MARKET SALES WORKERS	905	91	122	213	2,741	139	451	590
SKILLED AGRICULTURAL, FORESTRY & FISHERY WORKERS	17	10	2	3	5	0	0	0
CRAFTS & RELATED TRADES WORKERS	55	27	2	29	54	11	0	11
PLANT & MACHINE OPERATORS & ASSEMBLERS	26	0	34	34	48	3	0	3
ELEMENTARY OCCUPATIONS	370	106	113	219	573	88	128	216
TOTAL	1,991¹	287	503	790	3,928	280	713	993

<sup>&</sup>lt;sup>1</sup> Two (2) vacancies were not categorized by occupation.

### VACANCIES AND PLACEMENTS BY INDUSTRY AND SEX 2021 AND 2022

		_	UZIANDZ	OLL				
		2021	L			2022		
INDUSTRY	VACANCIES	P	LACEMENT	s	VACANCIES	PLA	CEMENTS	
		MALE	FEMALE	TOTAL		MALE	FEMALE	TOTAL
AGRICULTURE, HUNTING & FORESTRY	0	0	0	0	0	0	0	0
FISHING	0	0	0	0	0	0	0	0
MINING & QUARRYING	6	0	0	0	0	0	0	0
MANUFACTURING	78	2	7	9	52	5	6	11
ELECTRICITY, GAS, STEAM & AIR CONDITIONING SUPPLY	18	0	6	6	0	0	0	0
WATER SUPPLY; SEWERAGE, WASTE MANAGEMENT & REMEDIATION ACTIVITIES	0	0	0	0	16	5	0	5
CONSTRUCTION	9	0	4	4	7	2	2	4
WHOLESALE & RETAIL TRADE, REPAIR OF MOTOR VEHICLES & MOTORCYCLES	180	15	71	86	501	60	160	220
TRANSPORT & STORAGE	33	5	11	16	5	1	8	9
ACCOMMODATION & FOOD SERVICE ACTIVITIES	598	217	231	448	1,666	154	311	465
INFORMATION & COMMUNICATION	56	2	8	10	196	2	19	21
FINANCIAL & INSURANCE ACTIVITIES	91	13	39	52	56	5	29	34
REAL ESTATE ACTIVITIES	7	0	4	4	0	0	0	0
PROFESSIONAL, SCIENTIFIC & TECHNICAL ACTIVITIES	30	3	6	9	5	1	4	5
ADMINISTRATIVE & SUPPORT SERVICE ACTIVITIES	677	8	16	24	1,394	38	115	153
PUBLIC ADMINISTRATION & DEFENCE; COMPULSORY SOCIAL SECURITY	23	2	9	11	5	4	39	43
EDUCATION	11	1	4	5	1	1	0	1
HUMAN HEALTH & SOCIAL WORK ACTIVITIES	44	6	27	33	9	1	8	9
ARTS, ENTERTAINMENT & RECREATION	28	1	6	7	13	1	9	10
OTHER SERVICE ACTIVITIES	7	1	1	2	2	0	2	2
ACTIVITIES OF HOUSEHOLDS AS EMPLOYERS; UNDIFFERENTIATED GOODS & SERVICES-PRODUCING ACTIVITIES OF HOUSEHOLDS FOR OWN USE	97	2	53	55	0	0	1	1
ACTIVITIES OF EXTRATERRITORIAL ORGANIZATIONS & BODIES	0	0	0	0	0	0	0	0
TOTAL	1,993	278	503	781	3,928	280	713	993

L24

PLACEMENTS BY REGION, MONTH AND SEX 2021 AND 2022

TOTAL	DECEMBER	NOVEMBER	OCTOBER	SEPTEMBER	AUGUST	JULY	JUNE	MAY	APRIL	MARCH	FEBRUARY	JANUARY			MONTH		
	BER	1BER	æ	1BER	1					_	·RΥ	₹			쿺		
27	2	3	1	2	1	7	2	0	2	0	4	3	<b>M</b>				
129	22	11	12	32	0	12	14	3	7	1	3	12	ı	2021			
156	24	14	13	34	ь	19	16	ω	9	ь	7	15	Т	•	KINO		
96	ω	8	27	25	6	18	6	1	0	0	2	0	Z		KINGSTON		
269	0	21	35	89	21	46	31	9	0	0	17	0	j	2022			
365	ω	29	62	114	27	64	37	10	0	0	19	0	Т				
190	0	58	58	66	ω	ъ	1	Ц	0	1	0	1	Z				
208	0	39	30	94	18	5	9	2	ω	2	З	з	F	2021			
398	0	97	88	160	21	6	10	ω	ω	ω	З	4	Т		ST. ANN		
34	Ь	ω	1	0	2	10	6	11	0	0	0	0	<b>Z</b>		Ž	NU	
93	8	5	10	0	9	19	26	16	0	0	0	0	F	2022		MBEF	
127	9	8	11	0	11	29	32	27	0	0	0	0	T			NUMBER OF PLACEMENTS	
21	Ь	4	2	0	2	0	0	1	0	2	0	9	Ν			ACEN	
49	0	10	2	1	0	5	2	3	3	4	2	17	F	2021	3	VENT	
70	ъ	14	4	1	2	5	2	4	3	6	2	26	Т		MANCHESTER	0,	
9	2	0	0	0	1	6	0	0	0	0	0	0	3		HESTE		
38	7	0	0	1	5	22	ω	0	0	0	0	0	Ŧ	2022	R		
47	9	0	0	1	6	28	3	0	0	0	0	0	Т				
40	11	23	ь	0	0	0	ь	1	0	0	2	ь	<b>≥</b>				
117	25	49	3	5	0	0	9	14	0	3	0	9	F	2021			
157	36	72	4	5	0	0	10	15	0	3	2	10	Т		ST. J		
141	4	74	4	0	11	30	10	0	6	0	0	2	<b>Z</b>		ST. JAMES		
313	11	94	13	0	33	49	57	0	18	0	1	37	Ŧ	2022			
454	15	168	17	0	44	79	67	0	24	0	1	39	Т				
278	14	88	62	68	6	8	4	3	2	3	6	14	Μ				
503	47	109	47	132	18	22	34	22	13	10	8	41	F	2021			
781	61	197	109	200	24	30	38	25	15	13	14	55	7			101	
280	10	85	32	25	20	64	22	12	6	0	2	2	М			TOTAL	
713	26	120	58	90	68	136	117	25	18	0	18	37	F	2022			
993	36	205	90	115	88	200	139	37	24	0	20	39	т				

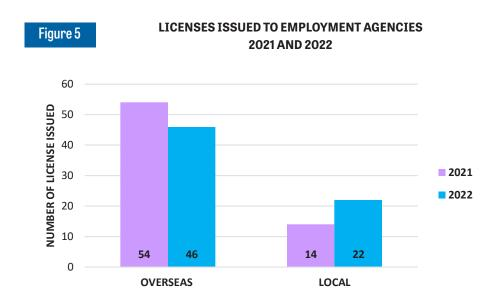
## REGISTRATION BY REGION, MONTH AND SEX 2021 AND 2022

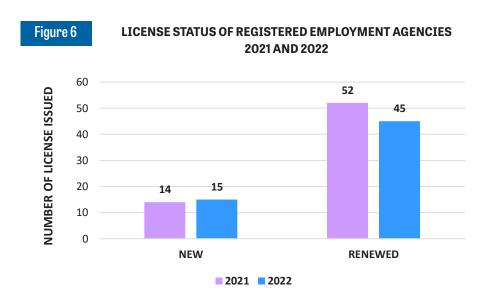
TOTAL	DECE	NOV	OCTOBER	SEPT	AUGUST	JULY	JUNE	MAY	APRIL	MARCH	FEBR	JANUARY		Z Z		
<b> </b>	DECEMBER	NOVEMBER	)BER	SEPTEMBER	UST					유	FEBRUARY	JARY		5	Ē	
6	0	1	0	0	0	0	0	2	0	ω	0	0	<b>S</b>			
9	0	1	0	1	0	0	0	1	0	2	ω	1	П	2021		
15	0	2	0	1	0	0	0	ω	0	5	ω	1	7	•	KINO	
64	1	0	5	0	0	0	58	0	0	0	0	0	<b>S</b>		KINGSTON	
23	ω	0	11	0	0	0	9	0	0	0	0	0	F	2022	2	
87	4	0	16	0	0	0	67	0	0	0	0	0	-			
6	0	0	0	0	0	0	0	0	0	0	0	6	3			
21	0	0	0	0	0	0	0	0	0	4	4	13	F	2021		
27	0	0	0	0	0	0	0	0	0	4	4	19	Т		ST. ANN	
0	0	0	0	0	0	0	0	0	0	0	0	0	3		Z	
0	0	0	0	0	0	0	0	0	0	0	0	0	Ŧ	2022		REC
0	0	0	0	0	0	0	0	0	0	0	0	0	T			ISTE
20	0	4	0	0	0	ω	0	0	1	1	∞	ω	<b>S</b>			REGISTRATION <sup>2</sup>
92	0	8	0	0	0	9	0	0	6	15	26	28	F	2021	3	)N <sup>2</sup>
112	0	12	0	0	0	12	0	0	7	16	34	31	-	•	MANCHESTER	
0	0	0	0	0	0	0	0	0	0	0	0	0	3	N	ESTEF	
0	0	0	0	0	0	0	0	0	0	0	0	0	F	2022	~	
0	0	0	0	0	0	0	0	0	0	0	0	0	Т			
11	0	0	0	0	0	0	0	0	0	0	6	5	M			
24	0	0	0	0	0	0	0	0	0	0	11	13	F	2021	S	
35	0	0	0	0	0	0	0	0	0	0	17	18	Т		ST. JAMES	
0	0	0	0	0	0	0	0	0	0	0	0	0	Μ	N	MES	
0	0	0	0	0	0	0	0	0	0	0	0	0	F	2022		
0	0	0	0	0	0	0	0	0	0	0	0	0	Т			
43	0	5	0	0	0	ω	0	2	1	4	14	14	≤			
146	0	9	0	1	0	9	0	1	6	21	44	55	F	2021		
189	0	14	0	1	0	12	0	ω	7	25	58	69	т		2	5
64	1	0	5	0	0	0	58	0	0	0	0	0	M		}	2
23	З	0	11	0	0	0	9	0	0	0	0	0	ъ	2022		
87	4	0	16	0	0	0	67	0	0	0	0	0	Т			

<sup>&</sup>lt;sup>2</sup> Walk-ins only.

### **EMPLOYMENT AGENCIES UNIT**

The strategic objective of the Employment Agencies Unit (EAU) is to alleviate unemployment through the issuing of licences to operators of Employment Agencies in order to allow them to seek unemployment opportunities for clients, both locally and overseas. The Unit operates island wide to monitor the agencies, in order to ensure compliance with the Employment Agencies Regulation Act, 1957.





L26

### EMPLOYMENT AGENCIES LOCAL AND OVERSEAS PROGRAMME VACANCIES 2021 AND 2022

	LO	CAL			OVE	RSEAS			То	tal
QUARTER	LO	LAL	H2	В	J	1	OTHER /	токуо	10	lai
	2021	2022	2021	2022	2021	2022	2021	2022	2021	2022
JAN-MAR	296	181	54	1,584	799	112	0	80	1,149	1,957
APR-JUNE	108	41	90	892	1,311	1,034	0	0	1,509	1,967
JULY-SEPT	607	494	1,368	252	1,000	201	0	0	2,975	947
OCT-DEC	860	14	1,368	720	836	17	0	0	3,064	751
TOTAL	1,871	730	2,880	3,448	3,946	1,364	0	80	8,697	5,622

L27

### EMPLOYMENT AGENCIES LOCAL AND OVERSEAS PROGRAMME PLACEMENTS 2021 AND 2022

				OVER	SEAS PF	ROGRAM	1ME					
QUARTER	LO	CAL	H	2B	J	1	CRUIS	SE SHIP		IER / KYO	TO	IAL
	2021	2022	2021	2022	2021	2022	2021	2022	2021	2022	2021	2022
JAN-MAR	233	45	25	495	0	30	0	0	0	108	358	678
APR-JUNE	133	25	0	327	534	1,421	0	0	0	0	667	1,773
JULY-SEPT	439	460	930	515	138	35	100	100	0	0	1,607	1,110
OCT-DEC	628	9	930	65	27	17	0	0	0	0	1,585	91
TOTAL	1,433	539	1,885	1,402	699	1,503	100	100	0	108	4,117	3,652

### EMPLOYMENT AGENCIES VACANCIES BY OCCUPATION AND SEX 2021 AND 2022

TVDES OF OCCUPATION		2021			2022	
TYPES OF OCCUPATION	MALE	FEMALE	TOTAL	MALE	FEMALE	TOTAL
DOMESTIC HELPER/RELATED	301	819	1,120	65	364	429
WAITERS/SERVERS	592	630	1,222	307	575	882
CLERICAL/FRONT DESK	229	442	671	42	162	204
SALES WORKER	106	194	300	26	66	92
PRODUCTION WORKERS	136	62	198	71	34	105
BUILDING WORKERS	5	7	12	5	5	10
TRANSPORT WORKERS	133	107	240	38	3	41
NURSE MAID	0	0	0	5	21	26
соокѕ	100	100	200	50	50	100
LABOURER/RELATED	1	0	1	0	0	0
CONSTRUCTION WORKERS	1	0	1	0	0	0
DISH WASHERS	50	50	100	0	0	0
HOUSEKEEPER	896	1,171	2,067	197	277	474
OTHERS <sup>3</sup>	680	482	1,162	483	443	926
RESORT WORKERS	0	0	0	0	2	2
RIDE ATTENDANTS	150	150	300	52	55	107
LIFEGUARDS	340	251	591	310	105	415
FAST FOOD WORKERS	200	80	280	0	0	0
KITCHEN STAFF	50	50	100	50	50	100
TEACHERS	0	2	2	40	40	80
THEME & AMUSEMENT PARK WORKERS	0	0	0	374	1100	1474
TRUCKLOADERS	50	50	100	50	50	100
MAINTENANCE WORKERS	0	0	0	10	27	37
STORE CLERKS	0	0	0	0	1	1
J1 CAMP COUNSELLORS	0	0	0	6	11	17
PHOTOGRAPHERS	15	15	30	0	0	0
TOTAL	4,035	4,662	8,697	2,181	3,441	5,622

<sup>&</sup>lt;sup>3</sup> This also includes Pool Attendants

L29

### EMPLOYMENT AGENCIES PLACEMENTS BY OCCUPATION AND SEX 2021 AND 2022

NUMBER OF VACANCIES		2021			2022	
NUMBER OF VACANCIES	MALE	FEMALE	TOTAL	MALE	FEMALE	TOTAL
DOMESTIC HELPER/RELATED	635	649	1,284	127	366	493
WAITERS/SERVERS	320	337	657	267	334	601
CLERICAL/FRONT DESK	66	204	270	15	73	88
SALES WORKER	127	162	289	95	170	265
PRODUCTION	143	80	223	60	38	98
BUILDING	0	0	0	40	26	66
TRANSPORT	19	1	20	65	3	68
SECURITY GUARD	4	0	4	0	0	0
соок	0	0	0	20	30	50
DISH WASHERS	31	21	52	17	29	46
CASHIERS	0	0	0	1	6	7
HOUSEKEEPER	20	38	58	48	62	110
OTHERS	456	555	1,011	424	988	1,412
GROCERY STORE WORKERS	58	58	116	8	40	48
RESORT WORKERS	0	0	0	0	10	10
RIDE ATTENDANT	0	0	0	33	27	60
LIFEGUARD	2	0	2	10	4	14
KITCHEN STAFF	14	18	32	32	40	72
TEACHER	0	2	2	7	68	75
THEME & AMUSEMENT PARK	35	29	64	2	4	6
TRUCKLOADERS	4	8	12	0	0	0
WAREHOUSE ATTENDANT	2	0	2	0	0	0
BUILDING / COUNTER CLERK	12	5	17	0	0	0
RECEPTIONIST	0	1	1	0	0	0
DRESSMAKER	0	0	0	0	1	1
STORE CLERK	0	0	0	4	25	29
PHOTOGRAPHER	0	1	1	10	6	16
J1 CAMP COUNSELLOR	0	0	0	6	11	17
TOTAL	1,948	2,169	4,117	1,291	2,361	3,652

### **WORK PERMIT**

The Work Permit section grants work permits and exemptions, based on the requirements of the Foreign Nationals and Commonwealth Citizens (Employment) Act (1964), and recognizes skilled CARICOM Nationals for free movement under the Caribbean Community (Free Movement of Skilled Persons) Act (1997). This is to ensure that the Jamaican economy is supplied with the labour and skills necessary for growth and development, whilst undertaking steps to protect the jobs of Jamaicans. Foreign and Commonwealth Nationals who wish to engage in employment activities, must obtain a work permit or work permit exemption before entering Jamaica, whether the form of employment is voluntary, commercial, business, professional, charitable, for entertainment or sports.

### WORK PERMIT APPLICATIONS RECEIVED, APPROVED AND REFUSED BY OCCUPATIONAL CLASSIFICATION 2022'

L30			CLASSII	FICATION	N 2022				
OCCUPATIONAL		RECEIVED			APPROVED			REFUSED	
CLASSIFICATION	NEW	RENEWAL	TOTAL	NEW	RENEWAL	TOTAL	NEW	RENEWAL	TOTAL
CLERICAL SUPPORT WORKERS	0	4	4	0	4	4	0	0	0
CRAFTS & TRADE RELATED WORKERS	112	81	193	67	76	143	0	1	1
ELEMENTARY OCCUPATIONS	27	18	45	14	16	30	0	0	0
MANAGERS	572	1108	1680	458	944	1402	9	1	10
PLANT & MACHINE OPERATORS & ASSEMBLERS	5	9	14	2	8	10	0	0	0
PROFESSIONALS	459	471	930	384	421	805	4	1	5
SERVICE WORKERS & SHOP & MARKET SALES WORKERS	161	208	369	140	189	329	0	0	0
SKILLED AGRICULTURAL & FISHERY WORKERS	91	98	189	99	100	199	1	0	1
TECHNICIANS AND ASSOCIATED PROFESSIONALS	514	641	1155	415	579	994	9	1	10
NOT CLASSIFIED	2	2	4	1	0	1	0	0	0
TOTAL	1,943	2,640	4,583	1,580	2,337	3,917	23	4	27

# NUMBER OF WORK PERMIT APPLICATIONS RECEIVED, APPROVED AND REFUSED BY MONTH 2021 AND 2022

			RECE	RECEIVED				WOR	WORK PERMIT APPLICATIONS  APPROVED	RMIT APPLICAT	SNOI					REFC	REFUSED	REFUSED
MONTH		2021			2022			2021			2022				2021	2021	2021	2021 2022
	NEW	RE- NEWAL	TOTAL	NEW	RE- NEWAL	TOTAL	NEW	RE- NEWAL	TOTAL	NEW	RE- NEWAL		TOTAL	TOTAL NEW		NEW	NEW RE-	NEW RE- NEWAL TOTAL
JANUARY	66	202	268	175	190	365	44	108	152	18	7		25	25 0		0	0 0	0 0 0
FEBRUARY	62	236	298	88	188	276	87	229	316	158	178		336	336 4		4	4 4	4 4 8
MARCH	106	296	402	146	187	333	72	204	276	61	112		173	173 0		0	0 0	0 0 0
APRIL	110	267	377	104	192	296	144	440	584	72	144		216	216 1		1	1 0	1 0 1
MAY	149	267	416	158	212	370	134	309	443	179	240		419		419	419 1	419 1 0	419 1 0 1
JUNE	130	260	390	236	281	517	88	259	347	103	175		278		278	278 0	278 0 0	278 0 0 0
זחרא	213	327	540	160	283	443	125	237	362	238	346		584		584	584 0	584 0 0	584 0 0 0
AUGUST	90	177	267	217	230	447	219	315	534	188	273		3 461		461	461 0	461 0 0	461 0 0 0
SEPTEMBER	120	255	375	180	250	430	106	248	354	76	93		169		169	169 1	169 1 0	169 1 0 1
OCTOBER	127	247	374	167	217	384	71	156	227	143	221		1 364		364	364 0	364 0 0	364 0 0 0
NOVEMBER	214	289	503	166	246	412	289	428	717	181	315		496		496	496 0	496 0 2	496 0 2 2
DECEMBER	117	126	243	146	164	310	113	215	328	163	233		3 396		396	396 0	396 0 1	396 0 1 1
TOTAL	1,504	2,949	4,453	1,943	2,640	4,583	1,492	3,148	4,640	1,580	2,337	37	3,917		3,917	3,917 7	3,917 7 7	3,917 7 7 14

# NUMBER OF WORK PERMIT APPLICATIONS RECEIVED, APPROVED AND REFUSED BY INDUSTRY 2022

INDIESTRY		RECEIVED			APPROVED			REFUSED	
INDOSIRT	NEW	RENEWAL	TOTAL	NEW	RENEWAL	TOTAL	NEW	RENEWAL	TOTAL
ACCOMMODATION AND FOOD SERVICE ACTIVITIES	298	350	648	271	328	599	0	0	0
ACTIVITIES OF HOUSEHOLDS AS EMPLOYERS UNDIFFERENTIATED GOODS AND SERVICE PRODUCING	<b>∞</b>	9	17	6	∞	14	0	0	0
ADMINISTRATIVE AND SUPPORT SERVICE ACTIVITIES	3	1	4	3	1	4	0	0	0
AGRICULTURE, FORESTRY AND FISHING	127	146	273	134	147	281	1	0	1
ARTS, ENTERTAINMENT AND RECREATION	38	52	90	31	48	79	0	0	0
CONSTRUCTION	353	330	683	236	280	516	0	1	1
EDUCATION	32	38	70	24	37	61	1	0	1
ELECTRICITY, GAS, STEAM AND AIR CONDITIONING SUPPLY	23	39	62	19	35	54	0	0	0
FINANCIAL AND INSURANCE ACTIVITIES	20	11	31	18	11	29	0	0	0
HUMAN HEALTH AND SOCIAL WORK ACTIVITIES	51	54	105	30	41	71	4	1	5
INFORMATION AND COMMUNICATION	67	78	154	62	74	136	2	0	2
MANUFACTURING	67	92	159	59	81	140	0	1	1
MINING AND QUARRYING	13	9	22	11	9	20	1	0	1
OTHER SERVICE ACTIVITIES  PROFFSSIONAL SCIENTIFIC AND TECHNICAL	118	121	239	81	95	176	2	1	3
ACTIVITIES	1	1	2	1	0	1	0	0	0
PUBLIC ADMINISTRATION AND DEFENCE; COMPULSORY SOCIAL SECURITY	0	Л	5	0	5	σ	0	0	0
REAL ESTATES	8	2	10	4	2	6	1	0	1
TRANSPORT AND STORAGE	20	15	35	16	13	29	1	0	1
WATER SUPPLY; SEWAGE, WASTE MANAGEMENT AND REMEDIATION	2	3	5	1	3	4	0	0	0
WHOLESALE AND RETAIL TRADE; REPAIR OF MOTOR VEHICLES AND MOTOR CYCLES	695	1,275	1970	573	1,119	1,692	10	0	10
TOTAL	1,944	2,640	4,584	1,580	2,337	3,917	23	4	27

## WORK PERMIT APPLICATIONS APPROVED BY OCCUPATIONAL CLASSIFICATION AND SEX 2022

OCCUPATIONAL CATEGORY		NEW			RENEWAL	•		TOTAL	
	MALE	FEMALE	TOTAL	MALE	FEMALE	TOTAL	MALE	FEMALE	TOTAL
CLERICAL SUPPORT WORKERS	0	0	0	2	2	4	2	2	4
CRAFTS AND RELATED TRADE WORKERS	65	2	67	73	ω	76	138	5	143
<b>ELEMENTARY OCCUPATIONS</b>	9	5	14	15	1	16	24	6	30
MANAGERS	354	104	458	738	206	944	1,092	310	1,402
PLANT AND MACHINE OPERATORS AND ASSEMBLERS	2	0	2	7	1	8	9	1	10
PROFESSIONAL	293	91	384	317	104	421	610	195	805
SERVICE AND SALES WORKERS	105	35	140	150	39	189	255	74	329
SKILLED AGRICULTURAL AND FISHERY WORKERS	99	0	99	100	0	100	199	0	199
TECHNICIANS AND ASSOCIATE PROFESSIONALS	329	86	415	450	129	579	779	215	994
NOT CLASSIFIED	1	0	1	0	0	0	1	0	1
TOTAL	1,257	323	1,580	1,852	485	2,337	3,109	808	3,917

L34

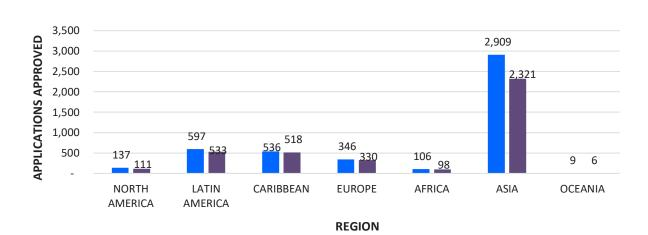
### WORK PERMIT APPLICATIONS APPROVED BY SEX AND MONTH 2021 AND 2022

TOTAL 1.276	DECEMBER 111	NOVEMBER 236	OCTOBER 59	SEPTEMBER 91	AUGUST 192	אטנץ 79	<b>JUNE</b> 70	MAY 113	APRIL 124	MARCH 52	FEBRUARY 138	JANUARY 11	Μ	MONTH	
263	24	53	12	15	27	46	18	21	20	9	18	0	Ŧ	2021	
1,539	135	289	71	106	219	125	88	134	144	61	156	11	Т		NEW
1,258	117	131	120	58	161	190	76	135	60	52	141	17	Μ		<
322	46	50	23	18	27	48	27	44	12	9	17	1	F	2022	
1,580	163	181	143	76	188	238	103	179	72	61	158	18	Т		
2,299	207	332	122	197	261	179	199	241	344	85	129	ω	Μ		
636	50	100	34	52	54	57	60	68	96	23	40	2	F	2021	
2,935	257	432	156	249	315	236	259	309	440	108	169	ъ	т		RENEWAL
1,852	171	250	172	71	223	284	137	201	117	85	137	4	Μ		WAL
485	62	65	49	22	50	62	38	39	27	27	41	ω	F	2022	
2,337	233	315	221	93	273	346	175	240	144	112	178	7	т		
3,575	318	568	181	288	453	258	269	354	468	137	267	14	Μ		
899	74	153	46	67	81	103	78	89	116	32	58	2	F	2021	
4,474	392	721	227	355	534	361	347	443	584	169	325	16	т		TOTAL
3,110	288	381	292	129	384	474	213	336	177	137	278	21	Μ		TAL
807	108	115	72	40	77	110	65	83	39	36	58	4	F	2022	
3,917	396	496	364	169	461	584	278	419	216	173	336	25	Т		

### WORK PERMITS ISSUED BY SEX AND DURATION OF PERMIT 2022

DURATION OF DEPART		NEW			RENEWAL			TOTAL	
DURATION OF PERMIT	MALE	FEMALE	TOTAL	MALE	FEMALE	TOTAL	MALE	FEMALE	TOTAL
1 YEAR AND 3 MONTHS	16	12	28	16	16	32	32	28	60
1 YEAR AND 6 MONTHS	160	6	166	180	19	199	340	25	365
1 YEAR AND 9 MONTHS	1,070	299	1,369	1,635	445	2,080	2,705	744	3,449
2 YEARS	8	3	11	16	2	18	24	5	29
2 YEARS AND 3 MONTHS	0	0	0	2	1	3	2	1	3
OTHERS	3	3	6	3	2	5	6	5	11
TOTAL	1,257	323	1,580	1,852	485	2,337	3,109	808	3,917

### WORK PERMITS APPROVED BY REGION 2021 AND 2022"



■ 2021 ■ 2022

L35

Figure 7

### WORK PERMIT APPLICATIONS APPROVED BY COUNTRY AND SEX 2022

COUNTRY OF ORIGIN		NEW			RENEWAL			TOTAL	
	MALE	FEMALE	TOTAL	MALE	FEMALE	TOTAL	MALE	FEMALE	TOTAL
			NORTH	AMERIC/	١				
BELIZE	0	1	1	1	1	2	1	2	3
CANADA	12	5	17	7	5	12	19	10	29
UNITED STATES	21	13	34	25	20	45	46	33	79
SUB TOTAL	33	19	52	33	26	59	66	45	111
			LATIN	AMERICA					
ARGENTINA	1	1	2	1	0	1	2	1	3
BOLIVIA	1	0	1	0	0	0	1	0	1
BRAZIL	9	4	13	12	0	12	21	4	25
CHILE	0	2	2	0	0	0	0	2	2
COLOMBIA	3	2	5	12	5	17	15	7	22
COSTA RICA	4	0	4	7	0	7	11	0	11
ECUADOR	0	0	0	1	1	2	1	1	2
EL SALVADOR	5	0	5	2	2	4	7	2	9
GUATEMALA	7	1	8	2	2	4	9	3	12
HONDURAS	80	0	80	88	0	88	168	0	168
MEXICO	124	13	137	78	19	97	202	32	234
NICARAGUA	4	0	4	9	2	11	13	2	15
PANAMA	3	0	3	3	0	3	6	0	6
PARAGUAY	0	0	0	1	0	1	1	0	1
PERU	1	2	3	1	0	1	2	2	4
SURINAM	0	0	0	0	1	1	0	1	1
URUGUAY	0	1	1	0	0	0	0	1	1
VENEZUELA	7	1	8	7	1	8	14	2	16
SUB TOTAL	249	27	276	224	33	257	473	60	533
			CARI	BBEAN					
ANTIGUA	1	0	1	0	1	1	1	1	2
ARUBA			0			0	0	0	0
BAHAMAS	1	1	2	2	3	5	3	4	7
BARBADOS	2	1	3	0	0	0	2	1	3
BERMUDA			0			0	0	0	0
BRITISH VIRGIN ISLANDS	1	0	1	0	0	0	1	0	1
CUBA	43	33	76	49	45	94	92	78	170
DOMINICA	30	4	34	28	2	30	58	6	64
DOMINICAN REPUBLIC	57	8	65	147	14	161	204	22	226
GUYANA	8	0	8	5	1	6	13	1	14

COUNTRY OF ORIGIN		NEW			RENEWAL			TOTAL	
	MALE	FEMALE	TOTAL	MALE	FEMALE	TOTAL	MALE	FEMALE	TOTAL
HAITI	0	0	0	11	3	14	11	3	14
JAMAICA	2	0	2	3	0	3	5	0	5
ST. VINCENT & THE GRENADINES	1	0	1	1	0	1	2	0	2
TRINIDAD & TOBAGO	3	2	5	3	2	5	6	4	10
SUB TOTAL	149	49	198	249	71	320	398	120	518
			EU	ROPE					
AUSTRIA	1	1	2	2	0	2	3	1	4
BELARUS	0	1	1	0	0	0	0	1	1
BELGIUM	2	2	4	5	3	8	7	5	12
CZECH REPUBLIC	0	0	0	0	1	1	0	1	1
FRANCE	3	3	6	3	3	6	6	6	12
GERMANY	2	4	6	9	4	13	11	8	19
HUNGARY	1	0	1	0	0	0	1	0	1
IRELAND	3	1	4	11	2	13	14	3	17
ITALY	13	4	17	15	6	21	28	10	38
LITHUANIA	0	0	0	1	0	1	1	0	1
NETHERLANDS	2	0	2	5	3	8	7	3	10
POLAND	1	3	4	0	1	1	1	4	5
PORTUGAL	1	0	1	2	1	3	3	1	4
REPUBLIC OF SERBIA	1	0	1	0	0	0	1	0	1
ROMANIA	4	2	6	0	2	2	4	4	8
RUSSIA	16	4	20	2	3	5	18	7	25
SLOVAKIA	1	0	1	0	1	1	1	1	2
SPAIN	23	5	28	54	14	68	77	19	96
SWITZERLAND	0	0	0	1	0	1	1	0	1
TURKEY	1	1	2	1	0	1	2	1	3
UKRAINE	0	1	1	3	0	3	3	1	4
UNITED KINGDOM	27	10	37	14	14	28	41	24	65
SUBTOTAL	102	42	144	128	58	186	230	100	330
			AF	RICA					
CAMEROON	1	0	1	2	0	2	3	0	3
CONGO	1	0	1	0	0	0	1	0	1
EGYPT	2	0	2	2	0	2	4	0	4
ETHIOPIA	1	0	1	0	0	0	1	0	1
GHANA	3	0	3	3	0	3	6	0	6
ISRAEL	0	0	0	3	0	3	3	0	3
JORDAN	1	0	1	0	0	0	1	0	1
KENYA	2	2	4	1	1	2	3	3	6
LEBANON	1	0	1	2	1	3	3	1	4

COUNTRY OF ORIGIN		NEW			RENEWAL			TOTAL	
	MALE	FEMALE	TOTAL	MALE	FEMALE	TOTAL	MALE	FEMALE	TOTAL
LIBERIA	0	0	0	1	0	1	1	0	1
MALI	2	0	2	0	0	0	2	0	2
MOROCCO	2	0	2	0	0	0	2	0	2
NIGERIA	8	9	17	7	2	9	15	11	26
REPUBLIC OF ZIMBABWE	3	0	3	1	0	1	4	0	4
SENEGAL	1	0	1	0	0	0	1	0	1
SOUTH AFRICA	11	1	12	14	1	15	25	2	27
SYRIA	1	0	1	0	0	0	1	0	1
UGANDA	2	0	2	2	0	2	4	0	4
ZAMBIA	1	0	1	0	0	0	1	0	1
SUB TOTAL	43	12	55	38	5	43	81	17	98
			A	SIA					
BHUTAN	1	0	1	0	0	0	1	0	1
CAMBODIA	0	0	0	1	0	1	1	0	1
CHINA	379	134	513	725	244	969	1104	378	1482
HONG KONG	0	1	1	0	0	0	0	1	1
INDIA	261	16	277	390	25	415	651	41	692
IRAN	1	0	1	0	0	0	1	0	1
JAPAN	7	1	8	6	4	10	13	5	18
KOREA	0	0	0	3	0	3	3	0	3
MALAYSIA	0	0	0	1	0	1	1	0	1
MYANMAR	2	6	8	3	0	3	5	6	11
NEPAL	7	0	7	10	0	10	17	0	17
PAKISTAN	8	0	8	12	0	12	20	0	20
PHILIPPINES	9	14	23	23	15	38	32	29	61
REPUBLIC OF ARMENIA	0	0	0	1	0	1	1	0	1
REPUBLIC OF KAZAKHSTAN	1	0	1	0	0	0	1	0	1
SRI LANKA	3	1	4	0	0	0	3	1	4
THAILAND	0	1	1	1	1	2	1	2	3
VIETNAM	0	0	0	2	1	3	2	1	3
SUB TOTAL	679	174	853	1178	290	1468	1857	464	2321
			OCI	ANIA					
AUSTRALIA	1	0	1	2	2	4	3	2	5
PAPUA NEW GUINEA	1	0	1	0	0	0	1	0	1
SUB TOTAL	2	0	2	2	2	4	4	2	6
TOTAL	1,257	323	1,580	1,852	485	2,337	3,109	808	3,917

L37

### WORK PERMIT EXEMPTIONS APROVED BY CATEGORIES, MONTH AND YEAR 2021 AND 2022

CATEGORY	YEAR	JAN	FEB	MAR	APR	MAY	JUN	JUL	AUG	SEP	ОСТ	NOV	DEC	TOTAL
A1	2021	0	0	0	0	0	0	1	0	0	0	0	0	1
AI	2022	0	0	0	2	0	1	0	6	0	0	2	0	11
A2	2021	0	0	6	0	0	0	3	0	0	0	1	1	11
AZ	2022	0	0	11	5	13	6	2	41	0	8	18	29	133
А3	2021	0	0	0	0	0	0	0	0	0	0	0	0	0
AS	2022	0	0	0	0	0	0	0	0	0	0	3	0	3
С	2021	0	0	0	0	0	0	0	0	0	0	0	0	0
C	2022	0	0	0	0	0	0	0	0	0	0	0	1	1
D	2021	0	0	15	3	1	0	1	0	1	0	1	4	26
, o	2022	0	0	6	11	13	3	17	15	0	1	24	1	91
V	2021	0	0	0	0	0	0	0	0	0	0	0	0	0
V	2022	0	0	0	3	0	0	0	0	0	0	0	0	3
w	2021	0	0	5	3	0	0	2	0	0	0	3	0	13
VV	2022	0	0	0	16	0	2	4	8	0	1	26	12	69
Х	2021	0	0	0	0	0	0	0	0	0	0	0	0	0
^	2022	0	0	0	0	0	0	0	0	0	0	0	1	1
Z	2021	0	0	0	0	0	0	0	0	0	0	0	0	0
	2022	0	0	0	0	0	0	0	0	0	1	0	0	1
Total	2021	0	0	26	6	1	0	7	0	1	0	5	5	51
iotai	2022	0	0	17	37	26	12	23	70	0	11	73	44	313

A 1 - MINISTERS OF RELIGION

A2- VOLUNTEER

A3- INTERN

B - FOREIGN HUSBANDS OF JAMAICAN WIVES

C- FOREIGN WIVES OF JAMAICAN HUSBANDS

D - PERSONS EMPLOYED BY STATUTORY BODIES/GOVERNMENT

V- PERSONS UNDER CONTRACT TO JOIN IN JAMAICA AS SEAMEN ON A SHIP OF NON-JAMAICAN REGISTRY

W- PERSONS EMPLOYED ON SHIPS ON NON-JAMAICAN REGISTRY (EXCLUDING DREDGES AND TUGS) IN JAMAICA

X- PERSONS EMPLOYED BY OWNERS OR OPERATORS OF AIRCRAFT (BEING AIRCRAFT OPERATED ON A SCHEDULED INTERNATIONAL AIR SERVICE AND CALLING AT JAMAICA) TO PERFORM DUTIES ON SUCH AN AIRCRAFT DURING THE FLIGHT THEREOF

Z- FOREIGN NATIONALS AND COMMONWEALTH CITIZENS (EMPLOYMENT) ACTS 1964

OTHER- REASON FOR EXEMPTION NOT STATED

### **CARICOM SINGLE MARKET ECONOMY**

The CARICOM Single Market and Economy (CSME) allows specific skilled CARICOM nationals desirous of working in participating member states, to apply for and acquire a Certificate of Recognition of CARICOM Skills Qualification. The Certificate of Recognition is granted to approve categories of skilled workers issued by the MLSS which is the competent authority responsible for the implementation of the Free Movement of Skills Policy.

L38

### CARICOM SINGLE MARKET CERTIFICATES ISSUED BY COUNTRY AND SEX 2021 AND 2022

		2021			2022	
COUNTRIES	MALE	FEMALE	TOTAL	MALE	FEMALE	TOTAL
ANTIGUA AND BARBUDA	0	0	0	0	1	1
BARBADOS	1	1	2	2	2	4
BELIZE	1	1	2	0	0	0
DOMINICA	1	0	1	0	1	1
GRENADA	1	0	1	0	0	0
GUYANA	6	3	9	0	3	3
JAMAICA	56	45	101	76	87	163
ST. LUCIA	0	1	1	0	0	0
ST KITTS AND NEVIS	0	1	1	3	0	3
ST VINCENT AND GRENADINES	0	0	0	2	3	5
TRINIDAD AND TOBAGO	8	14	22	4	7	11
TOTAL	74	66	140	87	104	191

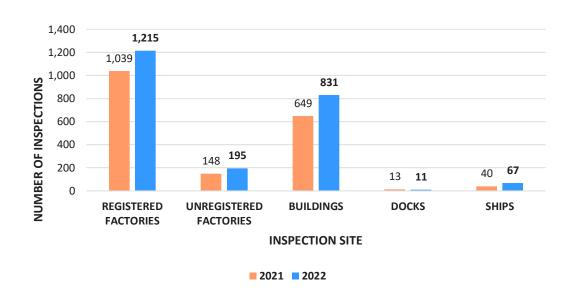
### **OCCUPATIONAL SAFETY AND HEALTH**

The Occupational Safety and Health Department (OSHD) is responsible for promoting, monitoring and enforcing safe and healthy workplaces under the Jamaican Factories Act of 1943 and the associated Regulations. These objectives are achieved by:

- Conducting safety and health inspections within industrial establishments.
- Investigating industrial accidents.
- Reviewing and approving submitted factory building plans.
- Registering factories as per the Factories.

### Figure 8

### **INSPECTIONS CONDUCTED BY SITE 2021 AND 2022**



L39

### INSPECTIONS CONDUCTED BY MONTH AND SITE 2021 AND 2022

MONTH				11	NSPECTI	ONS					TOTAL	INSPECTIONS
	REGIS	TERED	UNREG	STERED	BUILD	DINGS	DO	CKS	SH	IPS		
	FACT	ORIES	FACT	ORIES								
	2021	2022	2021	2022	2021	2022	2021	2022	2021	2022	2021	2022
JANUARY	113	88	20	15	26	39	0	1	3	6	162	149
FEBRUARY	79	121	38	5	45	47	0	0	0	6	162	179
MARCH	68	87	5	34	60	72	0	0	0	5	133	198
APRIL	26	102	7	13	56	58	0	3	0	1	89	177
MAY	106	71	3	16	57	81	6	3	7	4	179	175
JUNE	111	94	4	18	43	71	2	2	10	4	170	189
JULY	108	150	20	36	44	80	2	0	2	4	176	270
AUGUST	85	80	7	17	46	58	0	0	0	4	138	159
SEPTEMBER	97	95	13	11	74	75	1	0	8	2	193	183
OCTOBER	82	152	10	21	71	95	0	2	7	9	170	279
NOVEMBER	106	129	12	3	60	75	1	0	3	9	182	216
DECEMBER	58	46	9	6	67	80	1	0	0	13	135	145
TOTAL	1,039	1,215	148	195	649	831	13	11	40	67	1,889	2,319

L40

### NUMBER OF ACCIDENTS REPORTED, INVESTIGATED AND DEATHS BY MONTH 2021 AND 2022

			ACCII	DENTS				
MONTH	REPO	RTED	7	IED FOR GATION	INVEST	IGATED	DEA	THS
	2021	2022	2021	2022	2021	2022	2021	2022
JANUARY	32	10	18	4	4	15	0	0
FEBRUARY	9	21	4	13	3	23	2	0
MARCH	8	13	6	7	0	12	0	0
APRIL	18	15	17	8	3	5	0	0
MAY	25	12	6	3	4	8	0	0
JUNE	20	28	31	17	0	9	0	0
JULY	12	25	8	12	0	14	0	1
AUGUST	7	14	6	3	10	7	0	0
SEPTEMBER	13	34	8	16	6	6	0	0
OCTOBER	18	10	12	4	5	7	3	0
NOVEMBER	30	21	20	11	2	13	0	1
DECEMBER	37	12	17	6	8	1	0	0
TOTAL	229	215	153	104	45	120	5	2

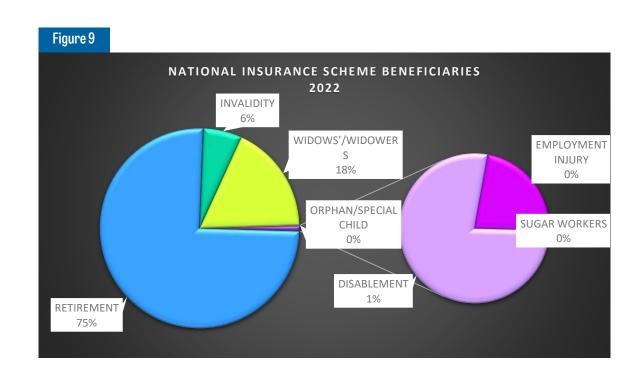


### **NATIONAL INSURANCE SCHEME**

The National Insurance Scheme (NIS) is a compulsory contributory funded social security scheme covering all employed persons in Jamaica. It is administered under the National Insurance Act and offers some financial protection to the worker and his or her family against loss of income arising from injury on the job, sickness, retirement and/or death of the bread winner.

### The type of benefits are:

- 1. **Maternity Allowance** which is payable to qualified Domestic Workers as a lump sum equal to eight weeks at the existing National Minimum Wage.
- 2. **Special Child Benefit** is payable to the guardian of a child or children under 18 whose mother is deceased and there is no father present. The mother's contribution is used to determine qualification for this benefit.
- 3. **Orphan Benefit** is payable to the guardian of child or children under 18 where both parents are deceased. The contribution of either parent is used to determine qualification for this benefit.
- 4. **Employment Injury Benefit** is payable to an employee who has sustained a job related injury or acquired any diseases attributable to the nature of their job.
- 5. **Employment Injury Disablement Benefit** is payable to an employee at the end of the Employment Injury period where a disability assessment in excess of 10% has been diagnosed by the Medical Board of the NIS.
- 6. **Employment Injury Death Benefit** is payable upon the death of an employee as a result of an accident arising out of and in course of insurable employment or any form of disease prescribed by the National Insurance Act which can be attributed to the nature of the job.
- 7. **Invalidity Benefit** is payable to a contributor who has satisfied the contribution conditions and has been diagnosed with a permanent medical condition that renders him/her incapable of work for a continuous period of at least 26 weeks.
- 8. **Retirement Pension** is payable during the life of a pensioner. The contributor must attain the retirement age defined by the National Insurance Act and satisfy the contribution requirements.
- 9. **Spouse Allowance** is only payable to a pensioner whose spouse is not in receipt or eligible for a benefit from the NIS.
- 10. Widow's/Widower's Benefit is payable to the spouse of a deceased contributor or pensioner.
- **11. Special Anniversary** is a benefit payable to those who were born before January 1, 1908 and were not eligible to contribute to the NIS on the basis of their age at the inception of the scheme in 1966.
- **12. Funeral Grant** is payable upon the death of a NIS contributor or his/her spouse, a NIS contributor who has satisfied the required contribution conditions or his/her spouse or an employee whose death was as a result of injuries sustained in insurable employment.
- **13. Grant** is one-time payment awarded when the contribution conditions for a person are not satisfied. Grants are payable in the categories of retirement, widow's/widower's, special child, orphan and invalidity.
- **14. NI Gold** is a health insurance plan which provides comprehensive medical coverage for all NIS pensioners. Once a pension is awarded the pensioner automatically qualifies for coverage under this plan.



### **NUMBER OF BENEFICIARIES TYPE OF BENEFITS** 2021 2022 **RETIREMENT** 101,303 101,556 **INVALIDITY** 8,501 8,415 WIDOWS'/WIDOWERS 23,892 24,102 **ORPHAN/SPECIAL CHILD** 41 38 **DISABLEMENT** 1,085 943 **EMPLOYMENT INJURY** 211 274 3 **SUGAR WORKERS** 1

0

135,246

0

135,119

**SS1** 

**SPECIAL ANNIVERSARY** 

**TOTAL** 

NATIONAL INSURANCE SCHEME BENEFICIARIES

2021 AND 2022

### NEW NATIONAL INSURANCE SCHEME BENEFICIARIES 2021 AND 2022

TYPE OF BENEFITS	NUMBER OF 2021  9,149  753 2,649 5 6 6,445 1 76 214 150 19,448	BENEFICIARIES
TIPE OF BENEFITS	2021	2022
RETIREMENT (also includes Retirement Grants)	9,149	8,509
INVALIDITY (also includes Invalidity Grants)	753	632
WIDOWS'/WIDOWERS	2,649	2,202
ORPHAN/SPECIAL CHILD	5	6
MATERNITY ALLOWANCE	6	0
FUNERAL GRANTS	6,445	6,448
DISABLEMENT	1	1
REFUND	76	69
EMPLOYMENT INJURY	214	274
UNPAID	150	239
TOTAL	19,448	18,380

**SS 3** 

### NEW RECIPIENTS OF RETIREMENT PENSIONS AND GRANTS BY PARISH AND SEX 2021 AND 2022

			PENS	IONS					GR	ANTS			TO	TAL
PARISH		2021			2022			2021			2022		2024	2022
	M	F	Т	M	F	T	М	F	Т	M	F	Т	2021	2022
KINGSTON & ST. ANDREW	1,653	1,538	3,191	1,424	1,636	3,060	269	254	523	224	256	480	3,714	3,540
ST. THOMAS	130	101	231	123	132	255	37	14	51	31	38	69	282	324
PORTLAND	125	121	246	100	135	235	25	19	44	22	14	36	290	271
ST. MARY	135	120	255	157	159	316	31	16	47	34	13	47	302	363
ST. ANN	274	254	528	224	247	471	83	50	133	81	48	129	661	600
TRELAWNY	98	77	175	97	95	192	14	13	27	19	6	25	202	217
ST. JAMES	229	219	448	168	204	372	55	48	103	30	30	60	551	432
HANOVER	94	82	176	75	77	152	21	16	37	21	15	36	213	188
WESTMORELAND	203	184	387	170	177	347	91	40	131	70	37	107	518	454
ST. ELIZABETH	181	122	303	150	134	284	68	35	103	66	30	96	406	380
MANCHESTER	276	252	528	212	276	488	67	44	111	62	48	110	639	598
CLARENDON	258	188	446	213	189	402	68	38	106	46	34	80	552	482
ST. CATHERINE	363	301	664	267	279	546	89	66	155	64	50	114	819	660
TOTAL	4,019	3,559	7,578	3,380	3,740	7,120	918	653	1,571	770	619	1,389	9,149	8,509

### ALL BENEFICIARIES OF RETIREMENT PENSIONS AND GRANTS BY PARISH AND SEX 2021 AND 2022

			NUMBER	<b>NUMBER OF BENEFICIARIES</b>	CIARIES				DISBURSEMENTS	
PARISH		<b>PENSIONS</b>			<b>GRANTS</b>		IVIOI	DENICION [¢]	CBANTS [¢]	TOTAL [¢]
	<b>Z</b>	F	Т	Δ	F	7	Ž	PENSION [5]	GRAIN I S [ S ]	IOIAL [5]
KINGSTON & ST. ANDREW	20,772	31,117	51,889	1,250	2,121	3,371	55,260	8,291,100,777.26	270,313,589.41	8,561,414,366.67
ST. THOMAS	1,614	1,936	3,550	167	114	281	3,831	493,995,780.45	22,468,479.86	516,464,260.31
PORTLAND	1,426	2,001	3,427	89	136	225	3,652	477,028,795.21	18,548,543.21	495,577,338.42
ST. MARY	2,190	3,018	5,208	165	174	339	5,547	704,573,458.77	26,582,809.43	731,156,268.20
ST. ANN	3,076	3,989	7,065	204	371	575	7,640	1,056,756,861.72	43,232,832.30	1,099,989,694.02
TRELAWNY	1,336	1,574	2,910	100	101	201	3,111	433,875,878.73	16,549,346.22	450,425,224.95
ST. JAMES	3,016	4,531	7,547	162	406	568	8,115	1,143,787,762.36	47,700,791.38	1,191,488,553.74
HANOVER	920	1,285	2,205	84	90	174	2,379	327,237,934.14	13,785,119.54	341,023,053.68
WESTMORELAND	2,233	2,875	5,108	247	211	458	5,566	795,905,698.97	35,126,980.96	831,032,679.93
ST. ELIZABETH	2,379	2,566	4,945	183	223	406	5,351	720,924,788.57	31,158,896.57	752,083,685.14
MANCHESTER	3,195	4,195	7,390	200	302	502	7,892	1,103,234,811.43	39,640,909.97	1,142,875,721.40
CLARENDON	3,492	3,747	7,239	228	250	478	7,717	1,089,113,998.20	37,192,960.31	1,126,306,958.51
ST. CATHERINE	4,641	5,970	10,611	227	453	680	11,291	1,581,036,255.27	55,018,877.16	1,636,055,132.43
PARISH NOT STATED	3,263	9,137	12,400	12	22	34	12,434	1,633,793,830.27	3,305,463.89	1,637,099,294.16
TOTAL	53,553	77,941	131,494	3,318	4,974	8,292	139,786	19,852,366,631.35	660,625,600.21	20,512,992,231.56

# DISBURSEMENT OF RETIREMENT PENSIONS AND GRANTS TO NEW BENEFICIARIES BY PARISH 2022

		Z	NUMBER OF BENEFICIARIES	F BENE	FICIAR	RES				Di	DISBURSEMENT			
PARISH	Р	PENSIONS	<b>0</b> ,		GRANTS	S.	1012		PENSION [\$]			GRANTS [\$]		ΤΟΤΑL [\$]
	Z	F	7	≤	F	Т	OIAL	Μ	F	Т	M	F	Т	
KINGSTON & ST. ANDREW	1,424	1,636	3,060	224	256	480	3,540	495,590,439.73	501,951,301.15	997,541,740.88	10,830,800.00	11,551,900.00	22,382,700.00	1,019,924,440.88
ST. THOMAS	123	132	255	31	38	69	324	32,219,662.87	27,579,192.90	59,798,855.77	1,420,360.00	1,832,700.00	3,253,060.00	63,051,915.77
PORTLAND	100	135	235	22	14	36	271	23,016,513.31	24,409,361.46	47,425,874.77	1,090,000.00	690,000.00	1,780,000.00	49,205,874.77
ST. MARY	157	159	316	34	13	47	363	40,287,248.64	30,736,779.06	71,024,027.70	1,618,100.00	540,000.00	2,158,100.00	73,182,127.70
ST. ANN	224	247	471	81	48	129	600	74,647,915.96	62,738,634.05	137,386,550.01	3,855,400.00	2,159,800.00	6,015,200.00	143,401,750.01
TRELAWNY	97	56	192	19	6	25	217	32,961,014.08	24,369,751.23	57,330,765.31	930,000.00	300,000.00	1,230,000.00	58,560,765.31
ST. JAMES	168	204	372	30	30	60	432	64,541,238.67	72,374,559.10	136,915,797.77	1,390,000.00	1,271,700.00	2,661,700.00	139,577,497.77
HANOVER	75	77	152	21	15	36	188	21,967,335.35	19,681,074.57	41,648,409.92	953,600.00	720,000.00	1,673,600.00	43,322,009.92
WESTMORELAND	170	177	347	70	37	107	454	52,167,517.56	46,678,693.14	98,846,210.70	3,175,400.00	1,720,800.00	4,896,200.00	103,742,410.70
ST. ELIZABETH	150	134	284	66	30	96	380	39,566,902.16	32,396,132.66	71,963,034.82	3,190,000.00	1,430,000.00	4,620,000.00	76,583,034.82
MANCHESTER	212	276	488	62	48	110	598	55,943,823.54	64,023,079.07	119,966,902.61	3,000,000.00	2,290,000.00	5,290,000.00	125,256,902.61
CLARENDON	213	189	402	46	34	80	482	61,762,587.48	48,638,788.28	110,401,375.76	2,255,400.00	1,580,360.00	3,835,760.00	114,237,135.76
ST. CATHERINE	267	279	546	64	50	114	660	86,089,986.88	79,704,334.43	165,794,321.31	3,053,600.00	2,410,000.00	5,463,600.00	171,257,921.31
TOTAL	3,380	3,740	7,120	770	619	1,389	8,509	1,080,762,186.23	1,035,281,681.10	2,116,043,867.33	36,762,660.00	28,497,260.00	65,259,920.00	2,181,303,787.33

### RETIREMENT PENSIONDISBURSEMENT TO NEW BENEFICIARIES 2021 AND 2022

TYPES OF PENSION	NUMBER OF	RECIPIENTS	NUMBER OF	RECIPIENTS
TYPES OF PENSION	2021	2022	2021	2022
FULL RATE	1082	839	551,616,289.76	406,423,872.77
REDUCED RATE[1/2]	4277	4363	1,076,240,232.58	1,020,136,139.24
REDUCED RATE[3/4]	2219	1918	845,201,530.03	689,483,855.32
TOTAL	7,578	7,120	2,473,058,052.37	2,116,043,867.33

**SS7** 

### INVALIDITY PENSION AND GRANT DISBURSEMENT TO NEW BENEFICIARIES BY PARISH 2022

	NUMBER	OF BENEFIC	CIARIES	[	DISBURSEMENT	S
PARISH	PENSION	GRANTS	TOTAL	PENSION [\$]	GRANTS [\$]	TOTAL [\$]
KINGSTON & ST. ANDREW	183	12	195	77,051,295.02	600,000.00	77,651,295.02
ST. THOMAS	16	4	20	4,414,958.98	180,000.00	4,594,958.98
PORTLAND	25	2	27	10,027,701.25	100,000.00	10,127,701.25
ST. MARY	55	2	57	18,693,576.49	90,000.00	18,783,576.49
ST. ANN	46	3	49	15,681,289.88	150,000.00	15,831,289.88
TRELAWNY	18	0	18	9,746,670.13	0.00	9,746,670.13
ST. JAMES	33	2	35	15,463,956.13	90,000.00	15,553,956.13
HANOVER	15	0	15	5,001,827.89	0.00	5,001,827.89
WESTMORELAND	38	3	41	14,215,308.17	150,000.00	14,365,308.17
ST. ELIZABETH	21	3	24	10,623,867.78	150,000.00	10,773,867.78
MANCHESTER	35	3	38	14,153,396.39	150,000.00	14,303,396.39
CLARENDON	32	2	34	15,277,259.81	100,000.00	15,377,259.81
ST. CATHERINE	74	5	79	30,669,244.12	250,000.00	30,919,244.12
TOTAL	591	41	632	241,020,352.04	2,010,000.00	243,030,352.04

**SS8** 

### INVALIDITY PENSION DISBURSEMENT TO NEW BENEFICIARIES 2021 AND 2022

TYPES OF PENSION	NUMBER C	F RECIPIENTS	DISBURS	EMENTS		
	2021	2022	2021 2022			
FULL RATE	96	74	66481337.51	46459373.91		
REDUCED RATE[1/2]	365	318	112449302.8	93171716.34		
REDUCED RATE[3/4]	219	199	110574878	101389261.8		
TOTAL	680	591	289,505,518.30	241,020,352.04		

## NEW RECIPIENTS OF WIDOWS'/WIDOWERS' PENSIONS AND GRANTS BY PARISH AND SEX 2021 AND 2022

			PENS	PENSIONS					GRANTS	SI			TOTAL	Σ̈́
PARISH		2021			2022			2021			2022		3031	7077
	Z	F	Т	Z	Ŧ	Т	Ζ	F	1	Ζ	F	Т	1707	2202
KINGSTON & ST. ANDREW	23	60	83	162	620	782	0	1	1	6	24	30	84	812
ST. THOMAS	40	166	206	11	67	78	1	5	6	0	3	3	212	81
PORTLAND	44	144	188	17	46	63	5	14	19	0	2	2	207	65
ST. MARY	20	99	119	20	86	106	1	7	8	0	1	1	127	107
ST. ANN	14	51	65	41	117	158	1	1	2	0	9	9	67	167
TRELAWNY	10	109	119	14	43	57	0	6	6	0	0	0	125	57
ST. JAMES	20	136	156	20	99	119	2	13	15	1	3	4	171	123
HANOVER	18	56	74	9	38	47	1	2	3	2	0	2	77	49
WESTMORELAND	42	219	261	25	114	139	4	8	12	З	10	13	273	152
ST. ELIZABETH	14	47	61	17	90	107	0	0	0	0	7	7	61	114
MANCHESTER	17	57	74	29	101	130	1	2	3	0	2	2	77	132
CLARENDON	172	750	922	20	122	142	12	50	62	0	2	2	984	144
ST. CATHERINE	41	139	180	28	165	193	1	2	3	0	6	6	183	199
TOTAL	475	2,033	2,508	413	1,708	2,121	29	111	140	12	69	81	2,648	2,202



### WIDOWS'/WIDOWERS' PENSION AND GRANT DISBURSEMENT TO NEW BENEFICIARIES BY PARISH 2022

DADICH	NUMBER (	OF BENEFIC	IARIES		DISBURSEMEN	Т
PARISH	PENSIONS	GRANTS	TOTAL	PENSION [\$]	GRANTS [\$]	TOTAL [\$]
KINGSTON & ST. ANDREW	782	30	812	164,643,919.84	1,450,000.00	166,093,919.84
ST. THOMAS	78	3	81	13,555,007.13	150,000.00	13,705,007.13
PORTLAND	63	2	65	12,529,263.41	100,000.00	12,629,263.41
ST. MARY	106	1	107	20,570,787.96	50,000.00	20,620,787.96
ST. ANN	158	9	167	26,625,219.22	450,000.00	27,075,219.22
TRELAWNY	57	0	57	12,622,998.79	0.00	12,622,998.79
ST. JAMES	119	4	123	26,552,925.76	200,000.00	26,752,925.76
HANOVER	47	2	49	8,545,152.40	100,000.00	8,645,152.40
WESTMORELAND	139	13	152	32,405,142.64	650,000.00	33,055,142.64
ST. ELIZABETH	107	7	114	22,117,637.84	350,000.00	22,467,637.84
MANCHESTER	130	2	132	25,378,197.28	100,000.00	25,478,197.28
CLARENDON	142	2	144	28,976,809.03	100,000.00	29,076,809.03
ST. CATHERINE	193	6	199	39,492,119.20	300,000.00	39,792,119.20
TOTAL	2,121	81	2,202	434,015,180.50	4,000,000.00	438,015,180.50

### SS 11

### NEW RECIPIENTS OF WIDOWS'/WIDOWERS' PENSION AND GRANT BY AGE GROUP 2021 AND 2022

	1					
AGE GROUP	PENSI	ONS	GRA	INTS	то	TAL
	2021	2022	2021	2022	2021	2022
20-24	0	0	0	0	0	0
25-29	8	7	0	0	8	7
30-34	21	11	2	1	23	12
35-39	29	36	5	4	34	40
40-44	52	47	3	1	55	48
45-49	84	89	6	5	90	94
50-54	148	123	13	8	161	131
55-59	240	194	28	14	268	208
60-64	350	284	28	23	378	307
65-69	415	356	25	14	440	370
70 AND OVER	1,161	974	30	11	1,191	985
TOTAL	2,508	2,121	140	81	2,648	2,202

### NEW ORPHAN/SPECIAL CHILD PENSION RECIPIENTS BY PARISH 2021 AND 2022

			ı		1	
DARIGU	PENS	SIONS	GRA	ANTS	TC	TAL
PARISH	2021	2022	2021	2022	2021	2022
KINGSTON & ST. ANDREW	1	5	0	0	1	5
ST. THOMAS	0	0	0	0	0	0
PORTLAND	0	0	0	0	0	0
ST. MARY	1	0	0	0	1	0
ST. ANN	1	0	0	0	1	0
TRELAWNY	0	0	0	0	0	0
ST. JAMES	0	0	0	0	0	0
HANOVER	0	0	0	0	0	0
WESTMORELAND	0	2	0	0	0	2
ST. ELIZABETH	0	0	0	0	0	0
MANCHESTER	0	0	0	0	0	0
CLARENDON	0	1	0	0	0	1
ST. CATHERINE	2	0	1	0	3	0
TOTAL	5	8	1	0	6	8

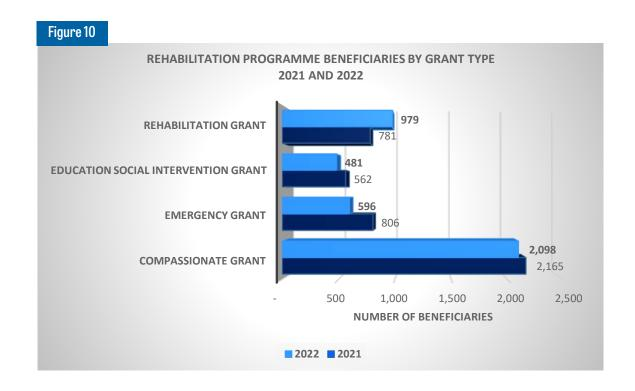
### REHABILITATION PROGRAMME

The Rehabilitation Programme offers four (4) types of grants:

- 1. **Rehabilitation Grant**-This Grant provides an opportunity for individuals/families to undertake income generating projects to improve their economic status. It provides assistance to establish small businesses or boost existing ones, in areas such as haberdashery, trading, dressmaking etc.
- Compassionate Grant-The Compassionate Assistance Grant is available to persons in need of speedy
  assistance and who are unable to access assistance under any other Scheme. Assistance is usually
  provided to meet urgent needs such as prescriptive aids, medication, household items, house repairs
  and burial expenses.
- 3. **Emergency Relief Grant**-This Grant is available to assist persons who have suffered a disaster, whether man-made or natural, such as an earthquake, hurricane, fire, etc. Assistance is usually provided for personal belongings, basic food items or toiletries.
- 4. **Education and Social Intervention Grant**-The ESI Grant is available to assist children who cannot attend school or whose regular attendance is affected by their parents' or guardians' inability to provide uniforms, school books and other basic needs.

### **Short Term Poverty Intervention Programme**

This programme provides assistance to the needy to mitigate hard economic conditions.





### REHABILITATION GRANT BENEFICIARIES AND DISBURSEMENTS BY PARISH 2021 AND 2022

DADICH	BENEFI	CIARIES	DISBURS	EMENTS
PARISH	2021	2022	2021	2022
KINGSTON AND ST. ANDREW	70	70	3,949,021.66	3,243,144.62
ST. THOMAS	9	47	525,000.00	3,835,336.60
PORTLAND	44	47	2,474,897.17	8,906,309.76
ST. MARY	99	88	6,177,936.66	5,239,544.67
ST. ANN	24	54	1,458,692.00	2,675,151.09
TRELAWNY	16	106	912,037.25	4,353,488.41
ST. JAMES	124	194	7,714,505.27	12,684,120.89
HANOVER	35	97	2,112,379.06	3,791,497.00
WESTMORELAND	4	1	208,970.00	65,000.00
ST. ELIZABETH	28	48	1,657,573.48	3,784,013.80
MANCHESTER	127	94	7,616,111.49	4,928,566.70
CLARENDON	181	88	10,112,494.47	5,161,676.72
ST. CATHERINE	20	45	1,186,240.94	2,671,160.73
TOTAL	781	979	46,105,859.45	61,339,010.99

### SS 14

### COMPASSIONATE GRANT BENEFICIARIES AND DISBURSEMENTS BY PARISH 2021 AND 2022

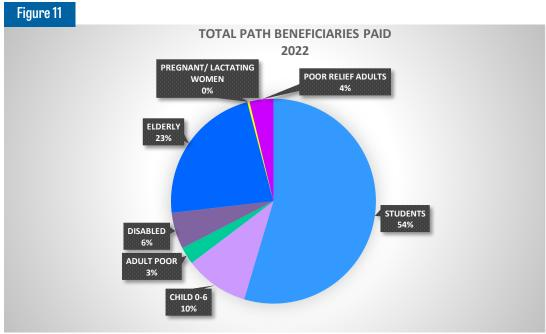
DADICH	BENEFI	CIARIES	DISBURS	EMENTS
PARISH	2021	2022	2021	2022
KINGSTON AND ST. ANDREW	315	290	18,515,981.54	82,258,312.05
ST. THOMAS	187	118	10,586,632.39	6,750,018.70
PORTLAND	131	163	7,076,513.04	9,614,317.16
ST. MARY	164	163	9,224,406.73	9,176,744.39
ST. ANN	176	110	9,658,757.13	8,546,172.93
TRELAWNY	166	138	9,681,475.00	8,076,098.00
ST. JAMES	178	179	9,712,166.20	10,331,963.58
HANOVER	112	116	6,072,234.75	6,550,238.27
WESTMORELAND	180	222	7,983,470.81	9,372,691.12
ST. ELIZABETH	53	48	4,134,869.00	3,351,683.70
MANCHESTER	123	141	7,355,942.15	5,628,056.80
CLARENDON	170	168	11,984,744.26	10,145,810.47
ST. CATHERINE	210	242	10,596,971.80	12,894,029.38
TOTAL	2,165	2,098	122,584,164.80	182,696,136.55

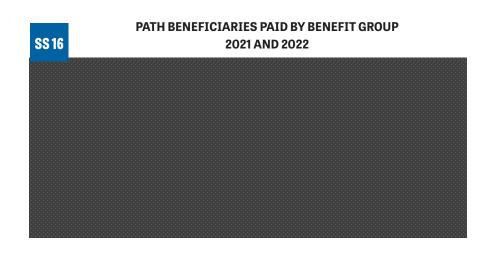
### EMERGENCY GRANT BENEFICIARIES AND DISBURSEMENTS BY PARISH 2021 AND 2022

2.2.2	BENEFI	CIARIES	DISBURS	EMENTS
PARISH	2021	2022	2021	2022
KINGSTON AND ST. ANDREW	229	167	12060680	8,677,250.00
ST. THOMAS	34	18	1936224	1,080,000.00
PORTLAND	103	43	3323073.67	669,231.88
ST. MARY	104	110	5092657.76	4,755,605.50
ST. ANN	35	32	1969697.04	1,854,588.15
TRELAWNY	17	17	1043656.87	1,091,487.08
ST. JAMES	33	31	2050150	1,780,000.00
HANOVER	28	10	1669905	548,718.00
WESTMORELAND	35	48	4265984.37	2,463,353.24
ST. ELIZABETH	34	21	2088190	1,152,000.00
MANCHESTER	38	14	2375494.1	444,475.28
CLARENDON	81	35	3237517.56	1,540,000.00
ST. CATHERINE	35	23	1705650	1,295,800.00
TOTAL	806	569	42,818,880.37	27,352,509.13

### PROGRAMME OF ADVANCEMENT THROUGH HEALTH AND EDUCATION (PATH)







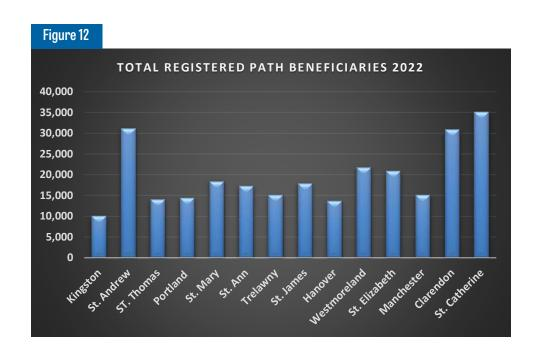
### PATH BENEFICIARIES PAID BY BENEFIT GROUP AND PARISH 2022

PARISHES	STUDENTS	CHILD 0-6	ADULT POOR	DISABLED	ELDERLY	PREGNANT/ LACTATING WOMEN	POOR RELIEF ADULTS	TOTAL
KINGSTON	5,857	816	222	675	1,819	20	532	9,941
ST. ANDREW	17,881	2,433	720	1,928	6,041	52	1,834	30,889
ST. THOMAS	7,596	1,331	507	1,026	2,927	45	273	13,705
PORTLAND	7,063	2,018	297	746	3,276	90	729	14,219
ST. MARY	9,617	1,975	529	1,437	3,949	70	519	18,096
ST. ANN	8,360	1,495	660	979	4,580	25	739	16,838
TRELAWNY	8,196	2,090	367	581	3,111	72	406	14,823
ST. JAMES	9,493	2,427	383	687	3,161	77	1,339	17,567
HANOVER	6,690	2,106	343	837	3,016	83	335	13,410
WESTMORELAND	11,685	2,905	533	1,091	4,507	130	285	21,136
ST. ELIZABETH	10,091	1,649	578	1,448	6,234	107	335	20,442
MANCHESTER	7,743	1,071	448	683	3,973	42	619	14,579
CLARENDON	17,301	2,344	941	1,654	7,264	55	492	30,051
ST. CATHERINE	20,051	2,562	845	1,791	7,515	49	1,745	34,558
TOTAL	147,624	27,222	7,373	15,563	61,373	917	10,182	270,254

SS 18

### PATH CASH GRANTS EXPENDITURE PAID BY BENEFIT GROUP 2021 AND 2022

BENEFIT GROUP	TOTAL	L (\$)
BENEFII GROUP	2021	2022
CHILD 0-6 YEARS	615,001,100.00	645,058.00
STUDENTS	5,405,730,650.00	5,742,848.00
ADULT POOR	153,887,900.00	178,189.00
DISABLED	351,528,400	389,319.00
ELDERLY	2,038,211,400.00	2,182,529.00
PREGNANT/LACTATING	15,758,000.00	20,383.00
PAD/ POOR RELIEF	241,560,000.00	329,855.00
TOTAL	8,821,677,450.00	9,488,181.00



SS 19		EFICIARIES BY PARISH 122
PARI	SH	Total
KING	STON	10,001
ST. A	NDREW	31,168
ST. T	HOMAS	13,974
POR1	TLAND	14,385
ST. N	1ARY	18,406
ST. A	NN	17,241
TREL	AWNY	15,068
ST. JA	AMES	17,895
HAN	OVER	13,658
WEST	TMORELAND	21,699
ST. E	LIZABETH	20,882
MAN	CHESTER	15,080
CLAR	ENDON	30,884
ST. C	ATHERINE	35,089
TOTA	AL .	275,430

### **SOCIAL PENSION PROGRAMME**

The Social Pension is a non-contributory social assistance grant available to persons aged 75 years and older who are not in receipt of a private or public pension. Elderly persons within PATH families are transferred to the Social Pension Programme upon attaining age 75 and following verification. Benefits are paid on a bimonthly basis via direct deposits or remittance agencies.

### SS 20

### SOCIAL PENSION BENEFICIARIES BY PARISH, SEX AND DISBURSEMENT 2021 AND 2022

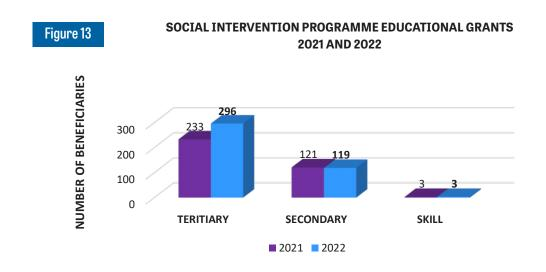
242101150		2021			2022	
PARISHES	MALES	FEMALES	TOTAL	MALES	FEMALES	TOTAL
KINGSTON	33	64	97	85	132	217
ST. ANDREW	178	272	450	434	710	1,144
ST. THOMAS	245	55	300	276	130	406
PORTLAND	226	54	280	309	219	528
ST. MARY	302	53	355	275	228	503
ST. ANN	307	155	462	461	447	908
TRELAWNY	161	63	224	215	222	437
ST. JAMES	318	145	463	442	426	868
HANOVER	240	73	313	297	206	503
WESTMORELAND	461	166	627	456	490	946
ST. ELIZABETH	342	107	449	366	373	739
MANCHESTER	290	398	688	436	605	1,041
CLARENDON	701	150	851	701	696	1,397
ST. CATHERINE	353	320	673	689	847	1,536
TOTAL	4,157	2,075	6,232	5,442	5,731	11,173
TOTAL DISBURSED (\$)	1	56,704,100.0	0	3	26,631,200.0	0

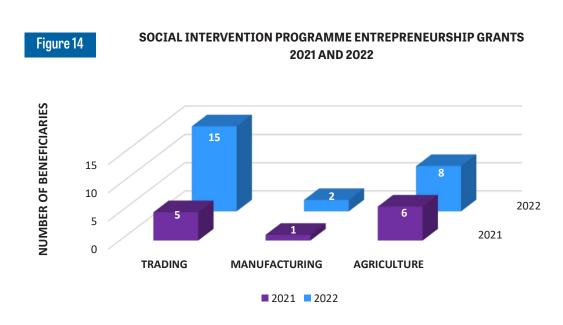
### **SOCIAL INTERVENTION PROGRAMME**

The Ministry's Social Intervention Programme (SIP) offers assistance to beneficiaries through Short Term Employment as well as Educational and Entrepreneurship Grants to foster independence and self-reliance. SIP also targets 'at risk' youths aged 16-40 years to pursue further education and training or undertake entrepreneurship activities, through its Education and Entrepreneurship Grants (E&EG) Programme.

### **Special Employment Programme**

The Ministry partners with various private sector organizations to create decent and productive employment through its Special Employment Programme (SEP).





### SOCIAL INTERVENTION PROGRAMME EDUCATIONAL GRANTS-TERTIARY 2021 AND 2022

				2021						2022		
TERTIARY	В	BENEFICIARIES	ES	D	DISBURSEMENT (\$)	\$)	BE	BENEFICIARIES	ES		DISBURSEMENT (\$)	\$)
	Male	Female Total	Total	Male	Female	Total	Male	Male Female Tot	Total	Male	Female	Total
JANUARY - MARCH	17	80	97	1,843,259.84	9,008,426.19	9,008,426.19 <b>10,851,686.03</b>	28	85	113	3,881,525.65	3,881,525.65 11,889,149.75 <b>15,770,675.40</b>	15,770,675.40
APRIL - JUNE	10	29	39	1,169,490.00	1,169,490.00 3,194,968.56	4,364,458.56	1	16	17	157.500.00	157.500.00 2.251 146.84	2 408 646 84
JULY - SEPTEMBER	12	46	58	1,425,000.00	5,561,450.00	5,561,450.00 <b>6,986,450.00</b> 11	11	75	86	1,680,000.00	1,680,000.00 11,686,054.24 <b>13,366,054.24</b>	13,366,054.24
OCTOBER - DECEMBER	7	32	39	936,987.50	4,814,332.35	936,987.50 4,814,332.35 <b>5,751,319.85</b>	9	71	80	1,291,668.83	1,291,668.83 10,808,257.58 <b>12,099,926.41</b>	12,099,926.41
TOTAL	46	187	233	5,374,737.34	22,579,177.10	5,374,737.34 22,579,177.10 27,953,914.44	49	247	296	7,010,694.48	7,010,694.48 36,634,608.41 43,645,302.89	43,645,302.89

SS 22

### SOCIAL INTERVENTION PROGRAMME EDUCATIONAL GRANTS-SECONDARY 2021 AND 2022

				2021						2022		
SECONDARY	В	BENEFICIARIES	ES	0	DISBURSEMENT (\$)	)	BE	<b>BENEFICIARIES</b>	ES		DISBURSEMENT (\$)	(\$)
	Male	Male Female Total	Total	Male	Female	Total	Male	Male Female	Total	Male	Female	Total
JANUARY - MARCH	14	15	29	482,350.00	548,370.00	548,370.00 <b>1,030,720.00</b>	О	48	53	199,500.00	199,500.00 2,066,085.00 <b>2,265,585.00</b>	2,265,585.00
APRIL - JUNE	3	2	5	164,000.00	98,000.00	262,000.00	ב	1	2	70.000.00	33.250.00	103 250 00
JULY - SEPTEMBER	0	ъ	1	0.00	69,000.00	69,000.00	0	10	10	0.00	445,250.00	445,250.00
OCTOBER - DECEMBER	21	65	86	752,000.00	752,000.00 3,199,150.00 <b>3,951,150.00</b>	3,951,150.00	9	45	54	416,050.00	416,050.00 2,636,778.00 <b>3,052,828.00</b>	3,052,828.00
TOTAL	38	83	121	1,398,350.00 3,914,520.00 5,312,870.00 15	3,914,520.00	5,312,870.00	15	104	119	685,550.00	.19 685,550.00 5,181,363.00 5,866,913.00	5,866,913.00

### SOCIAL INTERVENTION PROGRAMME EDUCATIONAL GRANTS-SKILL 2021 AND 2022

JANUARY -MARCH TOTAL OCTOBER -SEPTEMBER DECEMBER APRIL - JUNE JULY -SKILL Male 0 0 0 **BENEFICIARIES** Female 2 0 0 0 Total ω 0 0 0 40,000.00 165,000.00 40,000.00 Male 2021 0.00 0.00 0.00 DISBURSEMENT (\$)

Female 165,000.00 0.00 0.00 0.00 205,000.00 205,000.00 Total 0.00 0.00 0.00 Male Female 0 2 0 0 **BENEFICIARIES** 0 0 0 Total ω 0 0 0 ω 80,300.00 80,300.00 Male 2022 0.00 0.00 0.00 DISBURSEMENT (\$) 33,000.00 Female 33,000.00 0.00 0.00 0.00 113,300.00 113,300.00 Total

0.00

0.00 0.00

SS 24

### SOCIAL INTERVENTION PROGRAMME ENTREPRENEURSHIP GRANTS-TRADING 2021 AND 2022

TOTAL	OCTOBER - DECEMBER	JULY - SEPTE	APRIL -	JANUARY -		TB A	
_	BER - MBER	JULY - SEPTEMBER	,	ARY - CH		TRADING	
ω	1	2	0	0	Male	BE	
2	2	0	0	0	Male Female Total	<b>BENEFICIARIES</b>	
ъ	3	2	0	0	Total	ES	
5 216,248.85 160,000.00 376,248.85 4	36,248.85	2 180,000.00	0.00	0.00	Male	DIS	2021
160,000.00	160,000.00	0.00	0.00	0.00	Female	<b>DISBURSEMENT (\$)</b>	
376,248.85	36,248.85 160,000.00 <b>196,248.85</b>	0.00 <b>180,000.00</b> 0	0.00	0.00	Total	(\$)	
4	0	0	<b>0.00</b> 0	0.00 4	Male	BE	
11	1	3	3	4	Male Female Total	<b>BENEFICIARIES</b>	
15	1	3	3	8	Total	IES	
15 380,000.00	0.00	0.00	0.00	380,000.00	Male	1	2022
1,070,000.00	100,000.00	330,000.00		340,000.00	Female	DISBURSEMENT (\$)	
1,070,000.00 1,450,000.00	100,000.00	330,000.00 <b>330,000.00</b>	300,000.00 300,000.00	340,000.00 <b>720,000.00</b>	Total	(\$)	

### SOCIAL INTERVENTION PROGRAMME ENTREPRENEURSHIP GRANTS-MANUFACTURING 2021 AND 2022

TOTAL	OCTC DECE	JULY	APRII	JANU	3	<u> </u>	
F	OCTOBER - DECEMBER	JULY - SEPTEMBER	APRIL - JUNE	JANUARY - MARCH		MANIJEACTIJRING	
0	0	0	0	0	Male	BE	
1	1	0	0	0	Female Total	BENEFICIARIES	
1	1	0	0	0	Total	ES	
0.00	0.00	0.00	0.00	0.00	Male		2021
80,000.00	0.00 80,000.00	0.00	0.00	0.00	Female	<b>DISBURSEMENT (\$)</b>	
0.00 80,000.00 80,000.00	80,000.00	0.00	0.00	0.00	Total	VT (\$)	
2	0	0	0	2	Male	BE	
0	0	0	0	0	Female	BENEFICIARIES	
2	0	0	0	2	Total	ES	
250,000.00	0.00	0.00	0.00	250,000.00	Male	DISE	2022
0.00	0.00	0.00	0.00	0.00	Female	<b>DISBURSEMENT (\$)</b>	
250,000.00	0.00	0.00	0.00	250,000.00	Total	Т(\$)	

SS 26

### SOCIAL INTERVENTION PROGRAMME ENTREPRENEURSHIP GRANTS-AGRICULTURE 2021 AND 2022

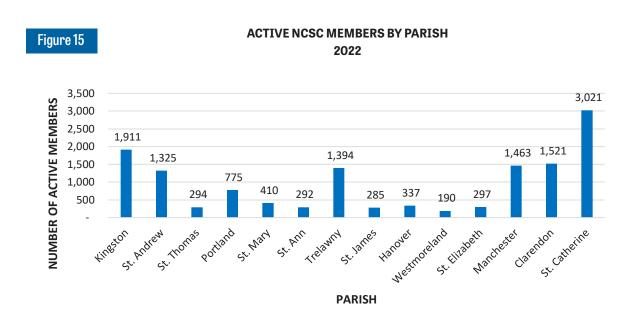
				2021						2022		
AGRICULTURE	BE	<b>BENEFICIARIES</b>	ES	DIS	<b>DISBURSEMENT (\$)</b>	(\$)	ВІ	<b>BENEFICIARIES</b>	IES	DI	<b>DISBURSEMENT (\$)</b>	· (\$)
	Male	Male Female Total	Total	Male	Female	Total	Male	Male Female	Total	Male	Female	Total
JANUARY - MARCH	1	0	1	100,000.00	0.00	100,000.00	0	2	2	0.00	200,000.00	200,000.00 200,000.00
APRIL - JUNE	0	1	1	0.00	80,000.00	80,000.00	0	1	1	0.00	100,000.00	100,000.00
JULY - SEPTEMBER	1	0	1	80,000.00	0.00	80,000.00	0	4	4	0.00	347,850.00	347,850.00
OCTOBER - DECEMBER	0	3	3	0.00	280,000.00	280,000.00 <b>280,000.00</b>	1	0	1	115,950.00	0.00	115,950.00
TOTAL	2	4	6	180,000.00	360,000.00	180,000.00 360,000.00 540,000.00 1	1	7	∞	115,950.00	115,950.00 647,850.00 763,800.00	763,800.00

### SPECIAL EMPLOYMENT PROGRAMME PLACEMENTS BY SEX AND MONTH 2021 AND 2022

		2021			2022	
PARISH	В	ENEFICIARI	ES		BENEFICIARII	ES
	MALE	FEMALE	TOTAL	MALE	FEMALE	TOTAL
KINGSTON AND ST ANDREW	27	57	84	24	53	77
ST. THOMAS	0	30	30	5	12	17
PORTLAND	6	34	40	4	18	22
ST. MARY	6	4	10	8	20	28
ST. ANN	11	37	48	8	46	54
TRELAWNY	0	6	6	4	11	15
ST. JAMES	0	2	2	1	1	2
HANOVER	2	10	12	0	4	4
WESTMORELAND	0	3	3	1	10	11
ST. ELIZABETH	10	48	58	4	28	32
MANCHESTER	3	11	14	4	10	14
CLARENDON	13	24	37	14	34	48
ST. CATHERINE	13	32	45	8	24	32
TOTAL	91	298	389	85	271	356

### **NATIONAL COUNCIL FOR SENIOR CITIZENS**

The National Council for Senior Citizens (NCSC) works in collaboration with international and local organizations to promote programmes which enhance the well-being of senior citizens. Its mandate is to formulate and implement policies and programmes for the well-being of older persons (60 years and over). The Council executes its mandate in accordance with the National Policy for Senior Citizens.



SS 28	AC		MEMBERS BY F 2021 AND 202		SEX	
PARISHES	MA	<b>LE</b>	FEN	1ALE	тот	AL
	2021	2022	2021	2022	2021	2022
KINGSTON	125	201	2,023	1,710	2,148	1,911
ST. ANDREW	225	225	2,606	1,100	2,831	1,325
ST. THOMAS	184	72	569	222	753	294
PORTLAND	134	134	641	641	775	775
ST. MARY	66	58	352	352	418	410
ST. ANN	50	50	242	242	292	292
TRELAWNY	209	209	1,185	1,185	1,394	1,394
ST. JAMES	21	17	397	268	418	285
HANOVER	25	25	313	312	338	337
WESTMORELAND	43	12	178	178	221	190
ST. ELIZABETH	64	58	226	239	290	297
MANCHESTER	437	428	1,215	1,035	1,652	1,463
CLARENDON	463	463	1,058	1,058	1,521	1,521
ST. CATHERINE	591	593	2,409	2,428	3,000	3,021
TOTAL	2,637	2,545	13,414	10,970	16,051	13,515

### NCSC SHUT-INS BY PARISH AND SEX 2021 AND 2022

PARISHES	M	ALE	FEM	IALE	Te	OTAL
	2021	2022	2021	2022	2021	2022
KINGSTON	159	29	364	85	523	114
ST. ANDREW	314	67	1,351	1,230	1,665	1,297
ST. THOMAS	142	18	193	161	335	179
PORTLAND	122	122	119	119	241	241
ST. MARY	77	77	129	129	206	206
ST. ANN	86	49	478	153	564	202
TRELAWNY	51	71	319	57	370	128
ST. JAMES	91	91	376	376	467	467
HANOVER	75	50	197	78	272	128
WESTMORELAND	168	60	234	130	402	190
ST. ELIZABETH	147	151	208	234	355	385
MANCHESTER	112	12	164	65	276	77
CLARENDON	75	75	157	157	232	232
ST. CATHERINE	243	124	631	327	874	451
TOTAL	1,862	996	4,920	3,301	6,782	4,297

SS 30

### NCSC SHUT-INS FOOD PACKAGE DISTRIBUTION BY PARISH 2022

PARISH	# FOOD PACKAGES	# REGISTERED
	DISTRIBUTED	BENEFICIARIES
KINGSTON & ST ANDREW	1,462	200
ST. THOMAS	102	50
PORTLAND	70	17
ST. MARY	100	26
ST. ANN	150	36
TRELAWNY	45	30
ST. JAMES	70	36
HANOVER	45	10
WESTMORELAND	50	19
ST. ELIZABETH	56	17
MANCHESTER	50	15
CLARENDON	25	25
ST. CATHERINE	56	25
TOTAL	2,281	506

### REFERRALS MADE THROUGH NCSC TO OTHER GOVERNMENT PROGRAMMES 2022

	TYPE OF SERVICE	
NATI	ONAL HEALTH FUND/JADEP (NHF)	41
MINI	STRY OF HEALTH AND WELLNESS	1,042
HEAL	TH DEPARTMENTS	
PUBL	IC ASSISTANCE	306
PROC	GRAMME OF ADVANCEMENT THROUGH HEALTH AND	483
EDUC	CATION (PATH)	
NATI	ONAL INSURANCE SCHEME (NIS)	79
SOCI	AL PENSION	309
REGIS	STRAR GENERAL'S DEPARTMENT (RGD)	494
POOF	RRELIEF	29
NIDS	(OPERATION BIRTHRIGHT)	100
OTHE	R	1,433
(FOO	D FOR THE POOR, RADA, SDC, RGD, MUNICIPAL	
CORF	PORATIONS INTER ALIA)	
TOTA	ır	4,316

### **EARLY STIMULATION PROGRAMME**

The Early Stimulation Programme (ESP) is an early intervention programme for young children (0-6 years), with various types of developmental disabilities. Among the disabilities managed by this Programme are Cerebral Palsy and other physical disabilities, sensory impairment, Autism, Down syndrome, developmental delay, secondary to psychosocial deprivation and comorbid behavioural problems, including Attention Deficit Hyperactivity Disorder also known as (ADHD).

SS 32

### NEW CLIENTS ASSESSED BY THE EARLY STIMULATION PROGRAMME BY SEX 2021 AND 2022

NEW CHENTS ASSESSED	MAI	LE	FEMA	ALE	тот	AL
NEW CLIENTS ASSESSED	2021	2022	2021	2022	2021	2022
KINGSTON AND ST. ANDREW	288	229	128	145	416	374
OTHER PARISHES	240	243	99	150	339	393
MOBILE UNIT	49	55	31	36	80	91
TOTAL	577	527	258	331	835	858

SS 33

### NEW ADMISSION TO THE EARLY STIMULATION PROGRAMME BY SEX 2021 AND 2022

NEW CLIENTS ADMITTED	M	ALE	FEI	MALE	то	TAL
	2021	2022	2021	2022	2021	2022
KINGSTON AND ST. ANDREW	291	223	127	141	418	364
OTHER PARISHES	236	237	99	143	335	380
MOBILE UNIT	49	52	31	35	80	87
TOTAL	576	512	257	319	833	831

### HOME VISIT SESSIONS OF CLIENTS BY SEX AND PARISH 2021 AND 2022

PARISH	MA	ALE	FEN	1ALE	TO <sup>-</sup>	TAL
TAMON	2021	2022	2021	2022	2021	2022
KINGSTON AND ST. ANDREW	3,904	3,120	2,509	2,080	6,413	5,200
ST.THOMAS	603	530	288	266	891	796
PORTLAND	1,231	1,402	758	797	1,989	2,199
ST.JAMES	791	936	320	432	1,111	1,368
ST.CATHERINE	1,265	1,067	681	592	1,946	1,659
TOTAL	7,794	7,055	4,556	4,167	12,350	11,222

SS 35

### CHILDREN REFERRED FOR SPECIALISED ASSISTANCE BY SEX 2021 AND 2022

REFERRALS	MALE		FEMALE		TOTAL	
	2021	2022	2021	2022	2021	2022
PHYSIOTHERAPY	462	382	306	223	768	605
ORTHOPAEDIC	12	2	7	5	19	7
SPECIAL EDUCATION	110	71	48	32	158	103
OTHER AGENCIES	95	91	45	54	140	145
TOTAL	679	546	406	314	1,085	860

